





MACHINE No. 149-6

THE SINGER MANUFACTURING COMPANY

of: Superior Sewing Machine & Supply LLC

INDEX

Accessories	Page 17
Bench Stand	17
Foot Lifter and Starting Treadle Parts	18
Knee Lifter Parts	
Machine Base	
Machine No. 149-6	
Numerical List of Parts	
Ruffler Knee Lifter Parts	
Ruffling Attachment	
Thread Unwinder	. 19

From the library of: Superior Sewing Machine & Supply LLC


INSTRUCTIONS FOR ORDERING

In ordering from this list, use ONLY the part NUMBER in the FIRST column. The number stamped on a Sewing Machine Part is in every case the number of the single part only. Every combination of parts sent out as such has its specific number, which, although not stamped on the parts, must be used when ordering the combination. Each number always indicates the SAME PART in whatever list it appears, or for whatever machine. The letters after some of the numbers indicate the style of finish only, as follows: A-Hardened, Polished, Nickel Plated and Buffed B-Polished, Nickel Plated and Buffed C-Hardened Only D-Polished Only E-Soft, Not Polished F-Hardened and Polished F.J-Hardened, Polished and Nickel Plated G-Bright Rumbled and Nickel Plated H-Blued J-Nickel Plated Only K-Hardened and Nickel Plated L-Brass Plated M-Oxidized N-Japanned, Dull P-Japanned, Bright R-Merlized S-Cadmium Plating T-Copper Plated T.A-Hardened, Polished, Copper and Nickel Plated and Buffed T.B-Copper and Nickel Plated and Polished T.J-Copper and Nickel Plated Only T.K-Hardened, Copper and Nickel Plated T.L-Copper and Brass Plated T.M-Copper Plated and Oxidized U-Zinc Plated V-Silver Plated W-Polished and Nickel Plated Y-Black Nickel Plated Only Z-Chromium Plated Z.B-Polished, Nickel Plated, Buffed and Chromium Plated Z.J-Nickel and Chromium Plated These letters MUST BE USED when they appear in the list; and AFTER the number as in the list. In this series: 1 to 1500, 50001 to 51500 and 140001 to 142000 are Screw Numbers 1501 to 1800 and 51501 to 51800 are Nut Numbers 1801 to 2000 and 51801 to 52000 are Roller Numbers 2001 to 50000 and 52001 to 140000 and 142001 to 190000 are Sewing Machine Parts, 190001 and upward are numbers of Electrical Parts. The figures in the second column refer only to the plates, illustrating the parts, and are NOT TO BE USED in ordering. Parts marked with an asterisk (.) are furnished only when repairs are made at factory. When ordering parts which differ as to Gauge (the distance

From the apprary of. Superior Sewing Machine & Supply LLC

LIST OF PARTS COMPLETE

FOR



MACHINE No. 149-6

For Ruffling Curtains. Two Needles, two Loopers. Gauges from 3/16 to 1 1/2 inches. Has positive ruffling Mechanism adjustable for various size ruffles. The extra fullness required while stitching around the corners of the curtain is obtained by the use of a knee control. The machine has a 1/2 inch hollow ruffling blade rock shaft. Lower left hand and upper right hand edge folders. Speed up to 3500 R. P. M.

No.	Plate	Name
•128870		Arm, upper and lower (solid) with 135E,
		1237E, 15404, 128876, 128877 and two
dell'		15405
128502	9491	Arm Back Cover
190J	9506	" " " Screw
128839	9491	" Side Cover
128840	9491	" " 128839 with 49091
49091	9491	" " " 0il Tube with 49092
49092	9507	" " " " " Oil Pad (felt).
122565	9510	" " Position Pin
176J	9506	" " " Screw
128779	9528	" Rotary Shaft

From the Hibrary of Superior Sewing Machine & Supply LLC

No.	Plate	Name
128827		Arm Rotary Shaft 128826 with 128663
128504	9491	" " " Ball Bearing
128780	9491	" " " " Case
128824		" " " " 128780
TOODA		with 128504, 128781 and three 205F
128781	9491	Arm Rotary Shaft Ball Bearing Case Cap
120101	5451	with 128619
128619	9507	Arm Rotary Shaft Ball Bearing Case Cap
150019	9007	Pad (felt)
	0500	Arm Rotary Shaft Ball Bearing Case Cap
205F	9506	Screw
		Arm Rotary Shaft Ball Bearing Case Set
3080	9506	
		Screw
54007	9491	Arm Rotary Shaft Bushing (intermediate)
54089		
		54007 with 64508 and 64805
64508	9507	Arm Rotary Shaft Bushing (intermediate)
		011 Pad (braided cotton) long
64805	9507	Arm Rotary Shaft Bushing (intermediate)
		011 Pad (braided cotton) short
8880	9506	Arm Rotary Shaft Bushing (intermediate)
		Set Screw
128507	9508	Arm Rotary Shaft Bushing (front)
509990	9506	" " " " Set Screw
128508	9454	" " Collar with two 1258C.
12580	9506	" " " Set Screw
49013	9507	" " " Front Bearing Oil Pad
		(braided cotton)
128782	9491	Balance Wheel and Ruffling Eccentric,
100100		2 in. pulley, with two 430C
128510	9491	Balance Wheel and Ruffling Eccentric
120010	0101	Cover
144R	9506	Balance Wheel and Ruffling Eccentric
TTTI	0000	Cover Screw
4300	9506	Balance Wheel Set Screw
128783	9524	Belt Guard
120705 236J	9506	" " Screw
128846	9527	Cloth Plate
	9508	" " 011 Tube with 49092, for
128513	9508	oiling Feed Connection (forked)
10000	0507	Cloth Plate Oil Tube Packing (felt)
49092	9507	" " Slide for 128948
128847	9527	" " " 128860
128859	9527	" " " Spring
134305	9508	" " " Screw
725J	9506	Cloth Plate Slide complete, Nos. 128847,
128848		two 134305 and four 725J
100000		Cloth Plate Slide complete, for attach-
128860		
		ing ruffle to the center of material,Nos.128859,two 134305 and
		four 725J.

From the library of: Superior Sewing Machine & Supply LLC

128848 and two 11980

	No.	Plate	Name
	1011F	9506	Cloth Plate Screw (left)
	50473F	9506	" " " (right)
S. Bibr	128635	9453	Feed Bar with two 453C
199	128636	0400	" " 128635 with 128519 and two
	180030		190E
	100000		Feed Bar 128636 with 57225 and 128533
	128707		" " Hinge Pin
1 (J. S. S.	57225	9453	
	453C	9506	Det Delew
S. F. Black	42366	9507	OII Fau (Dialueu coccon)
	128518	9508	" Wearing Block
	128519	9454	" " " Plate
	190E	9506	" " " Screw
	128520	9453	" Connection (forked) with 453C and
			7690
	128615		Feed Connection 128520 with 1095F,
18-11-12-5	150010		128522, 128528, 128532 and two 128521
	7600	9506	Feed Connection Clamping Screw
1	7690		" " Set Screw
	4530	9506	" " Slide Block Section
	128521	9508	" " " " Sleeve
E. E. Bar	128522	9508	5100101111
	1095F	9506	Cap
			Screw
	128784	9493	Feed Dog, 18 teeth (16 teeth to the
			inch) with 4520, for 3/16 in. to 5/16
			in.gauges, for 128809
17903	128862	9492	Feed Dog, 18 teeth (16 teeth to the
			inch) with 452C, for 3/16 in.and 1/4
			in.gauges, for 128863, for turning
			corners
N. ALTER	4520	9506	Feed Dog Adjusting Screw
		9506	" " Screw
	157J		" Lifting Eccentric with two 452C
	128638	9454	" " Set Screw
The Bar	4520	9506	
	50941C	9506	Regulating Screw
	128526	9508	Flate
	391J	9506	DUIGW
	128527	9524	" Regulator with two 1143C
	128528		Feed Regulator complete, Nos. 391J, 399J,
			50941C, 128526, 128527, 128530 and
			128531
	128529	9457	Feed Regulator Bushing
	50999J	9506	" " Set Screw
and the second	41036	9507	" " 011 Pad (felt)
	11430	9506	" " Set Screw
	128530	9508	" " Slide Block
	128531	9508	" " " Stop
			" " " " Screw
	399J	9506	" " " Washer
	128532	9508	
	128533	9453	ROCKING FIAME WICH OWO BACH 4000
			and 1324C
From tl	he librar	V 0105	uperior Sewing Machine & Supply
	120534	y 9453	J ninge rinssession
	57235	9508	" " " " Bushing

7

LLC

No.	Plate	Name
4530	9506	Feed Rocking Frame Hinge Pin Bushing
		Set Screw
453C	9506	Feed Rocking Frame Hinge Pin Set Screw.
128768	9509	Looper (self threading) with 590J,61041
		and 128702
128640	9509	Looper Carrier with two 50379F
128660		" " 128640 with 228J and
		128643
128537	9509	Looper Carrier Driver
128630		" " Connection with
128621	0500	four 896C
120021	9509	Looper Carrier Driver Connection com-
		plete, Nos. 128630, 128631 and two 142E
128663		Looper Carrier Driver Connection 128621
		with 128537, 128543 to 128547 and
		128641
8960	9506	Looper Carrier Driver Connection Cap
		Screw
128631		Looper Carrier Driver Connection End
		Bearing
142E	9506	Looper Carrier Driver Connection End
100041	0500	Bearing Cap Screw
128641	9509	Looper Carrier Driver Eccentric with
7910	9510	791C and two 452C Looper Carrier Driver Eccentric Posi-
1010	0010	tion Screw
4520	9506	Looper Carrier Driver Eccentric Set
		Screw
128543	9454	Looper Carrier Holder with two 896C
896C	9506	" " Clamping Screw
128544	9453	" " Rock Shaft
128545	9453	" " Hinge Pin
443C	9510	" " " " " Set
100540		Screw
128546 128547	9454 9454	Looper Carrier Rock Shaft Nut
120047	9404	Clamp
175J	9510	with 175J Looper Carrier Rock Shaft Nut Clamp
1.00	0010	Screw
898C	9510	Looper Carrier Screw
128728	9454	" Eccentric with two 51137C
128665		" " 128728 with 1664E,50942E
		128549, 128624 and two 55515
511370	9510	Looper Eccentric Set Screw
128549	9454	" Sleeve
128550	9454	Connection with
128624		two 175E
100084	-	Looper Eccentric Sleeve Connection 128550 with 679C
679C	9454	Looper Eccentric Sleeve Connection Bell

From the library of: Superior Eccentric Sleeve Connection Build LLC

	No.	Plate	Name
	1520J	9454	Looper Eccentric Sleeve Connection Ball Screw Stud Nut
	128551	9454	Looper Forentria Sloave Germenter Dell
		0404	Looper Eccentric Sleeve Connection Ball
	175E	9510	Screw Stud Nut Lock Washer Looper Eccentric Sleeve Connection Cap
in the second	TIOL	0010	Screw
	50942E	9510	Screw Looper Eccentric Sleeve Connection
		0010	Hinge Screw
	1664E	9510	Looper Eccentric Sleeve Connection
	10010	0010	Hinge Screw Nut
	55515	9507	Looper Eccentric Sleeve Connection 011
-			Hole Packing (braided cotton)
	50379F	9510	Looper Set Screw
	128702	9509	" Thread Guard
	61041	9509	" " " Pin
	590J	9510	" " Screw
	128643	9509	" " Guide
	Not		en ordering No. 128643, state gauge re-
153.		quire	
	228J	9510	Looper Thread Guide Screw
	57244	9511	Needle Bar (hollow)
	128766		" 57244 with 128767
	38456	9511	" " Bushing (lower)
	1133E	9510	" " " Set Screw
	128554	9511	" " (upper)
	1133E	9510	" " " Set Screw
	128555	9511	" " Connecting Bracket with
			1057C,50370J and 50379F
	128713		Needle Bar Connecting Bracket 128555
			with 128556 and 128557
	10570	9510	Needle Bar Connecting Bracket Clamping
			Screw
	128556	9511	Needle Bar Connecting Link
	128557	9511	"Hinge Pin
	50370J	9510	Set
	100550	0504	Screw
	128558	9524	Needle Bar Lever with 50282E,50370J and
1000	128618	-	two 1259C
	100010		Needle Bar Lever 128558 with 128557 and
	50943C	9511	128713
	12590	9510	Needle Bar Lever Ball Screw Stud
		0010	Set
	128832	9524	Screw Needle Bar Lever Connecting Rod with
-	14	- UNI	128843, 128845 and two each 896C and
1000			1057C
	896C	9506	Needle Bar Lever Connecting Rod Cap
			(lower) Screw
	10570	9510	Needle Bar Lever Connecting Rod Cap
			(upper) Screw
Erom	+42077	9511	Superior Sewing Wathine & Supply LLC
From	Ind House	9510	Superior Sewing Machine & Supply LLC
	128843	9511	" " " " 011 Cup

	Dieta	Nama
No.	Plate	Name
128845	9507	Needle Bar Lever Connecting Rod 011 Pad
		(braided cotton)
128562	9453	Needle Bar Lever Hinge Pin
128563	9508	" " " Bushing
		(back)
443C	9510	Needle Bar Lever Hinge Pin Bushing
		(back) Set Screw
128564	9508	Needle Bar Lever Hinge Pin Bushing
		(front)
7430	9510	Needle Bar Lever Hinge Pin Bushing
		(front) Set Screw
54648	9507	Needle Bar Lever Hinge Pin Bushing Oil
		Pad (braided cotton)
50282E	9510	Needle Bar Lever Set Screw
128767	9512	" Clamp with two 50379F
50379F	9510	" Set Screw
•128567		011 Cup for 128568
128568	9512	Oil Cup complete, for oiling Looper Ec-
		centric Sleeve Connection, Nos.
		128567 and 128569 to 128571
128569	9500	011 Cup Pad (braided cotton) for 128568
7920	9510	" " Screw for 128568
• 128570		" " Tube
128571	9507	" " " Wick (braided cotton)
• 128572		" " for 128573
128573	9500	011 Cup complete, for oiling Looper Car-
610081	9000	rier Driver Connection, Nos. 128569,
		128571, 128572, 128574 to 128576 and
•		132556
*100ER4		
• 128574		011 Cup Bracket
128569	9500	" Pad (braided cotton) for 128573
1239F	9510	SCrew Ior 1285/3
• 128575		Tube (long)
• 128576		(SNOT)
132556	9507	wick (long) braided cotton
128571	9507	(snort) braided cotton
• 128577		Tube 10F 128725
49092	9507	Packing (leit)
128725	9512	" " Bracket and Thread Guide with
		49092 and 128577
61477	9457	Presser Bar with 25303
25303	9457	" " Ball, size 1/4 in
61046	9457	" " Bushing (lower)
1133E	9510	" " " Set Screw
38456	9511	" " " (upper)
1133E	9510	" " " Set Screw
128580	9457	" Guide Bracket with 1750 and
		4540
1750	9510	Presser Bar Guide Bracket Adjusting
		Screw
From +128581	9457	C. Presser, For Guide, Bracket: Guide . C
From the libra	9510	Superior Sewing Machine & Supply LLC
4540	9510	" " " Set Screw

836C 1395D 128794 the libra	9513 9513 9516	Ruffling Blade Regulator Bell Crank Con- necting Link Hinge Screw Ruffling Blade Regulator Bell Crank Hinge Screw Ruffling Blade Regulator Bell Crank Superior Sewing Machine & Supply Ruffling Blade Regulator Bell Crank Stop
1395D	9513	necting Link Hinge Screw Ruffling Blade Regulator Bell Crank Hinge Screw
		necting Link Hinge Screw Ruffling Blade Regulator Bell Crank
8360	9513	necting Link Hinge Screw
836C	9513	Ruffling Blade Regulator Bell Crank Con-
	0014	necting Link
128792 128793	9525 9514	Ruifling Blade Regulator Bell Crank
109700	9525	50379F, 128798 and four 223F Ruffling Blade Regulator Bell Crank
128791	9514	Regulator with 4420, 1750R
128856	9514	" Lifting Arm
237J	9513	" " Screw
128855,	9492	" " Lifter
226J	9513	" " Stop Screw
50379F	9510	" " " " Set Screw
40247	9514	" " Hinge Pin
51065C	9513	" " Position Screw
1177E	9513	228J Ruffling Blade Holder Arm Clamping Screw
		40247,128808,128853,128856 and two
128872		Ruffling Blade Holder Arm 128871 with
		1177E, 1735R, 17830, 50379F and 51065C.
128871	9514	" " " Arm with 171F,226J
128853	9514	" Holder with 226J
128852	9514	Ruffling Blade
1539W	9513	" " " Lock Nut.
574W	9513	Pressure Regulating Thumb Screw
190J	9506	Presser Foot Screw
		18055,128850,128855 and 128861
128851	9492	Presser Foot (hinged) complete, Nos.237J,
1700J	9510	" " " Nut
563J	9510	" " Adjusting Screw
128850 128861		" " Plate " " Shank with 563J and 1700J
18055	9510	FOOL Hinge Pin
38468	9457	Stud
54040	9500	" " Spring
128742	9500	Presser Bar Lifting Lever Spring
		Set Screw
465C	9510	H H H H H H H
61075	9457	" " " Connecting Pin
802D	9524 9510	" " " Hinge Screw
128584	9524	and 51871 Presser Bar Lifting Lever
128583	9457	LITCING BRACKET WITH 4050
50603J	9510	Stop Screw
51871	9457	Roller and Stud
443C	9510	" " " Set Screw
57258	9457	" " Hinge Stud
128582	9457	Presser Bar Lifter
No.	Plate	Name
1:		

11

LLC

From the lib	PS10	Superior Sewing Machine & Supply Ruffling Blade Screw.
465C	9510	Ruffling Blade Rock Shaft Collar Set
		two 4650
62562	9514	Ruffling Blade Rock Shaft Collar with
		Screw
120077 1237E	9525	" " " " " " " "
•128877	9525	Screw Ruffling Blade Rock Shaft Bracket(front)
135E	9513	
• 128876	9525	" " " Bracket (back)
128875	9528	Ruffling Blade Rock Shaft (hollow)
		Adjusting Screw Nut
1735R	9513	Ruffling Blade Regulator Wearing Block
4420	3010	justing Screw
128804 4420	9514 9513	" " Wearing Block
209F	9513	Ruffling Blade Regulator Stop Screw
		ing Screw
1177E	,9513	Ruffling Blade Regulator Segment Clamp-
		with 209F, 40247, 128791 and 128804
128874		Ruffling Blade Regulator Segment 128873
120019	3020	Ruffling Blade Regulator Segment with 1177E
128873	9525	(upper),
1720R	9513	Ruffling Blade Regulator Pitman Rod Nut
10000	0535	(lower)
1723R	9513	Ruffling Blade Regulator Pitman Rod Nut
		(upper) Hinge Pin Set Screw
50379F	9510	Ruffling Blade Regulator Pitman Rod Head
40641	5014	Ruffling Blade Regulator Pitman Rod Head (upper) Hinge Pin
40247	9514	(upper)
128802	9516	Ruffling Blade Regulator Pitman Rod Head
		(lower) Oil Pad (braided cotton)
54648	9507	Ruffling Blade Regulator Pitman Rod Head
		(lower) 011 Cup
127848	9516	Ruffling Blade Regulator Pitman Rod Head
8960	9506	Ruffling Blade Regulator Pitman Rod Head (lower) Cap Screw
0000	0500	(lower) with two 896C
128801	9516	Ruffling Blade Regulator Pitman Rod Head
		128819 with 128782
128828		Ruffling Blade Regulator Pitman Rod
		and 128802
189813		" " " " " 128799 with 1720R, 1723R, 54648, 127848, 128801
128799 128819	9516	Pitman Rod
223F	9513	" " Screw
•128798		Ruffling Blade Regulator Cap
		Screw
50128F	9513	Ruffling Blade Regulator Bell Crank Stop
No.	Plate	Name

LLC

	_	
	Plate	Name
128808	9515	Ruffling Blade Tension Spring
171F	9510	Adjusting
		Screw
1735R	9513	Ruffling Blade Tension Spring Adjusting
		Screw Nut
17830	9515	Ruffling Blade Tension Spring Position
		Pin
226J	9513	Ruffling Blade Tension Spring Position
		Screw
128857	9515	Ruffling Blade Throw-out Lever
1425J	9513	Hinge Screw
857H	9513	Stop Strew.
128858	9515	Indicator Plate with 657
199D	9513	D010W
128797	9515	wasner
128588	9515	Slack Thread Regulator
128589	9515	" " Holder with 452C
		and 50150C
128878	9515	Slack Thread Regulator Holder Crank with
		175J
175J	9510	Slack Thread Regulator Holder Crank
		Clamping Screw
128879	9521	Slack Thread Regulator Holder Crank
		Plunger
128880	9521	Slack Thread Regulator Holder Crank
		Plunger Spring
128881	9521	Slack Thread Regulator Holder Crank
		Tripping Point
128882	9521	Slack Thread Regulator Holder Crank
100007		Tripping Point Bracket with 456C
128883		Slack Thread Regulator Holder Crank Tripping Point Bracket 128882 with
		128879 to 128881 and two 1313J
456C	9513	Slack Thread Regulator Holder Crank
4000	9010	Tripping Point Bracket Set Screw
1313J	9513	Slack Thread Regulator Holder Crank
10100	3010	Tripping Point Screw
4520	9506	Slack Thread Regulator Position Screw
50150C	9513	" " Set Screw
128649	9518	Tension (under thread) Bracket
9970	9519	" " " " Comoti
50944E	9519	" " " Stud
2102	9518	" " " Disc
1560C	9519	" " Regulating Thumb
		Nut
916C	9519	Tension (under thread) Screw Stud
44209		" " " 9160
		with 1560C
10148	9518	Tension (under thread) Spring
17547	9518	" " " Thread Guide
theappra	ry50€:	Superior Sewing Wachine & Supply
376J	9519	Screw

From

13

LLC

No.	Plate	Name
2102	9518	Tension (upper thread) Disc
515700	9519	" " Regulating Thumb
		Nut
32572	9518	Tension (upper thread) Releasing Disc
54988	9518	" " " Pin
54989	9518	""" "Shaft
54872	9518	п и и и и
		Crank with 624C
128593	9518	Tension (upper thread) Releasing Shaft
		Crank Connecting Link
1100	9519	Tension (upper thread) Releasing Shaft
		Crank Connecting Link Hinge Screw
624C	9519	Tension (upper thread) Releasing Shaft
	And the second s	Crank Set Screw
3160	9519	Tension (upper thread) Releasing Shaft
		Stop Screw
1547J	9519	Tension (upper thread) Releasing Shaft
	0010	Stop Screw Nut
503260	9519	Tension (upper thread) Screw Stud
59539		" " " " " 50326C
00000		with 51570C
59535	9518	Willi Did / Unnen thread) Conting
59537		Tension (upper thread) Spring
09007	9518	(learne)
50570	0510	(large)
59538	9518	Tension (upper thread) Spring Bushing
10540	0510	(small)
17547	9518	Tension (upper thread) Thread Guide
128650	9517	Thread (under) Eyelet
1521J	9519	" " Nut
128829	9527	Protector
1235F	9519	Screw
128751	9517	" " Thread Guide, for one
		thread
128752	9517	Thread (under) Thread Guide, for two
		threads
128865	9517	Thread (under) Thread Guide Holder with
		two 1498C
Not	e: When	n ordering No. 128865, state gauge re-
	quired	
128866	9517	Thread (under) Thread Guide Holder Post.
446C	9519	
		Set Screw
14980	9519	Thread (under) Thread Guide Set Screw
128867	* *	Thread (under) Thread Guide complete,
		Nos.128751,128752,128865 and 128866.
Not	e: When	n ordering 128867, state gauge required.
46009	9517	Thread (upper) Eyelet
190J	9506	" " Screw
509450	9519	" " " Stud for
		46009
From 2102 lib	9518	Superior Sewing Machine & Supply LLC
From the lib	ragy or.	Supenor Sewing Machine & Suppry LLC
		Nut

No.	Plate	Name
128604	9517	Thread (upper) Nipper Regulator
190J	9506	" " " Adjusting
		Screw
32572	9518	Thread (upper) Nipper Releasing Disc
128605	9517	" " " Pin
510290	9519	" " Screw Stud
128714		" " " " 510290
		with 51570C
128656	9517	Thread (upper) Nipper Spring
59537	9518	" " " Bushing
		(large)
59538	9518	Thread (upper) Nipper Spring Bushing
		(small)
128606	9517	Thread (upper) Nipper Thread Guide
128722	9517	" " Take-up
50379F	9510	Set Screw
128809	9493	Throat Plate with 128724 and two 665J,
		for 3/16 in.to 5/16 in.gauges, for
		128784
128863	9492	Throat Plate with 128724 and two 665J,
		for 3/16 in.and 1/4 in.gauges, for
		128862
128612	9525	Throat Plate Holder
50154E	9519	" " Screw
1011F	9506	" " Screw
1198C 128724	9519 9492	" " Supporting Screw " " Thread Retainer
NO	te: Whe	en ordering No. 128724, state gauge re-
665J	9519	Throat Plate Thread Retainer Screw
• 15404	3013	Trade Mark
15404		" " Rivet
10400		

Genuine Singer Needles should be used in Singer Machines. These Needles and their Containers are marked with the Company's Trade Mark "SIMANCO." 1

> Needles in Containers marked "For Singer Machines" are not Singer made needles.

2

From the library of: Superior Sewing Machine & Supply LLC

RUFFLING ATTACHMENT

FOR ATTACHING BABY RUFFLES AND FLOUNCES TO BODY OF MATERIAL

No.	Plate	Name
- 120880	9498	Edge Folder (lower, left hand) on Shank,
		for folding body of material
· 1443J	9519	Edge Folder (lower, left hand) Screw for 120880
120881	9498	Edge Folder (upper, right hand) for
		folding and attaching the flounce to
		body of material
120882	9498	Edge Folder (upper, right hand) Arm
120883	9498	" " " " Ex-
		tension
190J	9506	Edge Folder (upper, right hand) Arm Ex-
		tension Screw
128811	9498	Edge Folder (upper, right hand) Arm
100010		Holuer
128812	9498	Edge Folder (upper, right hand) Arm
1343D	9523	Holder Bracket with two 50083C
10400	9020	Edge Folder (upper, right hand) Arm
50083C	9519	Holder Bracket Screw Edge Folder (upper, right hand) Arm
000000	3013	Holder Set Screw
162D	9523	Edge Folder (upper, right hand) Arm
1000	0000	Screw
228J	9510	Edge Folder (upper, right hand) Screw
120884	9498	" Guide, for baby ruffling
120885	9498	" " and Edge Folder Bracket
120886	9498	" " " " Separating
		Blade
665J	9519	Edge Guide and Edge Folder Separating
		Blade Screw
228J	9510	Edge Guide Screw
120887	9498	Ruffling Attachment complete, for attach-
		ing baby ruffles and flounces to
		body of material, Nos. 120881, 120884
2175		to 120886, two 665J and four 228J
-203J	9523	Ruffling Attachment Screw

RUFFLER KNEE LIFTER PARTS

(TO CONTROL FULLNESS OF RUFFLE)

No.

Fro

Plate

Name Bibrary of: Stiperior Sewing Machine & Supply LLC Chain, 17 in. long, with two 56865.....

RUFFLER KNEE LIFTER PARTS

No.	Plate	Name
62164	9498	Chain Guide Pulley
128815	9498	" " Bracket with two wood
		screws 1 in. No. 12
1064R	9523	Chain Guide Pulley Hinge Screw
56865	9521	" Hook
128816	9498	Knee Arm
128817	9498	" " Bracket with 356C
11R	9523 -	" " Hinge Screw
3560	9523	" ." " Set Screw
2767	9528	" Plate with 356C
3560	9523	" " Set Screw

ACCESSORIES

No.	Plate	Name
120643	9525	Hand Ruffling Blade
120344	9526	Oiler (copper plated) with 120345
120345	9526	" Spout, 4 1/2 in. long
120440	9526	Screw Driver (large)
121108	9526	" " (small)
128771	9500	Threading Wire for self threading loop-
		ers
120341	9526	Tweezers (curved)
4822	9526	Wrench for 1547
8908	9526	" " 1520
68547	9526	" " 1324

BENCH STAND

No.	Plate	Name
79769		Bench Stand with 27998, two each 41538,
		126849, three wood screws 1 1/4 in.
		No.12, four each 60656, wood screws
		1 1/4 No. 10, eight wood screws 5/8
		in.No.6 and sixteen wood screws 5/8
		in.No.7
126849	9520	Flap Hinge with four wood screws 3/4 in.
		No. 7
27998	9520	Flap Hook and Eye (brass) with wood
		screw 1/2 in. No. 5
126247	9520	Flush Bolt
126248	9520	" " Plate
41538		Flush Bolt with Plate complete, Nos.
		126247, 126248 and four brass wood
		screws 5/8 in. No. 4
60656	9520	Hinge

From the library of: Superior Sewing Machine & Supply LLC

FOOT LIFTER AND STARTING TREADLE PARTS

No.	Plate	Name
6439		Foot Lifter Chain, 36 in. to 45 in.,
		with 56864 and 56865
No	te: Whe	en ordering No. 6439, state length required.
4879	9521	Foot Lifter Chain Connecting Link
56864	9521	" " " Hook (large)
56865	9521	" " " (small)
150212	9502	" " Treadle
150213	9502	Starting Treadle
150214		" " 150213 with 46682 and
		two each 2718 and 50581R
46682	9502	Starting Treadle Extension
50581R	9523	" " Screw
2718	9521	" " Washer.
67819	9502	" " Pitman Rod (lower)
67820	9502	" " " (upper)
2762	9502	" " " " Collar
		with 362C
3620	9523	Starting Treadle Pitman Rod (upper) Col-
		lar Set Screw
150208	9502	Starting Treadle Pitman Rod (upper)
		Spring
6055	9521	Starting Treadle Pitman Rod (upper)
		Spring Washer
80223	9502	Starting Treadle Pitman Rod Clamp with
		3610
3610	9523	Starting Treadle Pitman Rod Clamp Screw.
67821	9502	Starting Treadle Pitman Rod complete,
		Nos.2762,6055,67819,67820,80223 and
		150208
150215	9502	Starting Treadle Shaft
46681	9502	" " Bracket
60502		46681 With
		two wood screws 1 in. No. 14
150216	9500	Starting Treadle Spacing Collar with two
		4450
445C	9523	Starting Treadle Spacing Collar Set
		Screw
150217		Starting and Foot Lifter Treadle com-
		plete, Nos. 150212, 150214 to 150216
150010		and two 60502
150218		Starting and Foot Lifter Treadle with
		Pitman complete, Nos. 67821 and 150217

From the library of: Superior Sewing Machine & Supply LLC

KNEE LIFTER PARTS

No.	Plate	Name
37563		Chain, length 15 in., with 56864 and
		56865
56864	9521	Chain Hook (large)
56865	9521	" " (small)
2763	9528	Rock Shaft
12242	9528	" " Hanger with two wood screws 1
		in. No. 10
6335	9528	Rock Shaft Knee Arm
6336		Rock Shaft Knee Arm complete, Nos. 2766,
		2767 and 6335
2766	9528	Rock Shaft Knee Arm Hub with 356C
3560	9523	" " " " Set Screw
2767	9528	" " " Plate with 356C
356C	9523	" " " " Set Screw
6337	9528	" " Lifting Bracket with two 3560
7125	9528	" " " Hook
3560	9523	" " " " Set Screw
3560	9523	" " " Set Screw
2770	9528	" " Stop Dog with 3560
3560	9523	" " " Set Screw
23767	9528	Rock Shaft complete, Nos. 2763, 2770, 6336,
		6337,7125 and two 12242

MACHINE BASE

No.	Plate	Name
131340	9528	Machine Base
131019	9522	" " 011 Pipe
131020	9522	" " " Valve
54477	9522	" " Screw Stud, to fasten base
		to table
51576E	9522	Machine Base Screw Stud Nut
9842	9522	" " " " Washer
131279	9522	" Cushion (felt)
948E	9522	" Screw, to fasten machine to base
131320		Machine Base complete, Nos. 131019, 131020,
		131340, three each 9842, 51576E, 54477
		and four each 948E and 131279

THREAD UNWINDER

(FOR FOUR SPOOLS)

From tasestibrary of: Superiors Sewing Machine & Supply LLC 150203 9527 " " Cushion (felt).....

THREAD UNWINDER

No.	Plate	Name		
225388	9505	Spool Rest Rod		
2003830	9523	" " Set Screw		
201018C	9523	" " Set Screw		
202490	9505	" Stand with 200383C		
225391	9505	Thread Guide		
201696J	9523	" " Lock Nut		
225326	9521	" " Position Cup		
225324	9505	" " Rod with 208E and 225322		
208E	9523	" " Screw		
225322	9523	" " Washer		
•150057		" Separator		
150058	9505	" " 150057 with 150059		
•150059		" " Bracket		
150060	9505	" " " Arm with 164J		
•		and 9525		
164J	9523	Thread Separator Bracket Arm Clamping		
		Screw		
9525	9523	Thread Separator Bracket Arm Clamping		
		Screw Washer		
164J	9523	Thread Separator Bracket Arm Screw		
9525	9523	" " " " Washer.		
150061		Thread Separator complete, Nos. 164J, 9525,		
•		150058 and 150060		
150062	9505	Thread Unwinder complete, Nos. 150061,		
		201696J, 202490, 225324, 225326, 225388,		
		two 225257, three wood screws 7/8 in.		
		No.12 and four each 150203 and		
		225391		
27739	9500	Thread Cone (wood) for large cones		
225390	9500	" " Holder, for inverted cones		
No	Note: Nos. 27739 and 225390 are used with, but not			
	included in 150062.			

Genuine Singer Needles should be used in Singer Machines. These Needles and their Containers are marked with the Company's Trade Mark "SIMANCO." 1

Needles in Containers marked "For Singer Machines" are not Singer made needles.

2

From the library of: Superior Sewing Machine & Supply LLC

3

NUMERICAL LIST OF PARTS FOR MACHINE No. 149-6

From the library of: Superior Sewing Machine & Supply LLC

No.	Plate	Name
11R	9523	Ruffler Knee Lifter Knee Arm Bracket
		Hinge Screw
1100	9519	Tension (upper thread) Releasing Shaft Crank Connecting Link Hinge Screw
135E	9513	Ruffling Blade Rock Shaft Bracket (back)
TOOL	9010	Screw, for 128870
142E	9506	Looper Carrier Driver Connection End
1405	3000	Bearing Cap Screw, for 128621
144R	9506	Balance Wheel and Ruffling Eccentric
1440	3000	Cover Screw
157J	9506	Feed Dog Screw
162D	9523	Edge Folder (upper, right hand) Arm Screw
164J	9523	Thread Unwinder Thread Separator Bracket
1040	5020	Arm Clamping Screw, for 150060
164J	9523	Thread Unwinder Thread Separator Bracket
1040	0000	Arm Screw, for 150061
171E	9510	Needle Bar Lever Connecting Rod Guide
TITE	3010	Screw
171F	9510	Ruffling Blade Tension Spring Adjusting
1,11	0010	Screw, for 128871
1750	9510	Presser Bar Guide Bracket Adjusting
1100	0010	Screw, for 128580
175E	9510	Looper Eccentric Sleeve Connection Cap
1100	0010	Screw, for 128550
175J	9510	Looper Carrier Rock Shaft Nut Clamp
1/00	0010	Screw, for 128547
175J	9510	Slack Thread Regulator Holder Crank
1100		Clamping Screw, for 128878
176J	9506	Arm Side Cover Screw
190E	9506	Feed Bar Wearing Plate Screw, for 128636
190J	9506	Arm Back Cover Screw
190J	9506	Edge Folder (upper, right hand) Arm Ex-
		tension Screw
190J	9506	Presser Foot Screw
190J	9506	Thread (upper) Eyelet Screw
190J	9506	" " Nipper Regulator Adjust-
		ing Screw
199D	9513	Ruffling Indicator Plate Screw
203J	9523	" Attachment Screw
205F	9506	Arm Rotary Shaft Ball Bearing Case Cap
		Screw, for 128824
208E	9523	Thread Unwinder Thread Guide Rod Screw,
		for 225324
209F	9513	Ruffling Blade Regulator Stop Screw, for
		128874
223F	9513	Ruffling Blade Regulator Cap Screw, for
		128791

From the fibrary of: Superior Stewing Machine & Supply LLC

No.	Plate	Name
226J	9513	Ruffling Blade Tension Spring Position
		Screw, for 128871
228J	9510	Edge Folder (upper, right hand) Screw,
2200	0010	
000 1	0510	for 120887
228J	9510	Edge Guide Screw, for 120887
228J	9510	Looper Thread Guide Screw, for 128660
228J	9510	Ruffling Blade Screw, for 128872
236J	9506	Belt Guard Screw
237J	9513	Ruffling Blade Lifter Screw, for 128851.
3080	9506	Arm Rotary Shaft Ball Bearing Case Set
		Screw
3160	9519	Tension (upper thread) Releasing Shaft
0100	0010	
75.00	0507	Stop Screw
356C	9523	Knee Lifter Rock Shaft Knee Arm Hub Set
		Screw, for 2766
.3560	9523	Knee Lifter Rock Shaft Knee Plate Set
		Screw, for 2767
356C	9523	Knee Lifter Rock Shaft Lifting Bracket
		Hook Set Screw, for 6337
356C	9523	Knee Lifter Rock Shaft Lifting Bracket
		Set Screw, for 6337
3560	9523	Knee Lifter Rock Shaft Stop Dog Set
0000	0000	Same: for OTTO
3560	0507	Screw, for 2770
3000	9523	Ruffler Knee Lifter Knee Arm Bracket Set
-		Screw, for 128817
3560	9523	Ruffler Knee Lifter Knee Plate Set Screw
		for 2767
3610	9523	Starting Treadle Pitman Rod Clamp Screw,
		for 80223
3620	9523	Starting Treadle Pitman Rod (upper) Col-
		lar Set Screw, for 2762
376J	9519	Tension (upper thread) Bracket Screw
391J	9506	Feed Regulating Screw Plate Screw, for
0010	0000	1000 Regulating below Flate Berew, 10F
399J	9506	128528
0990	9000	Feed Regulator Slide Block Stop Screw,
4700	0500	for 128528
4300	9506	Balance Wheel Set Screw, for 128782
4420	9513	Ruffling Blade Regulator Wearing Block
		Adjusting Screw, for 128791
443C	9510	Looper Carrier Rock Shaft Hinge Pin Set
		Screw
443C	9510	Needle Bar Lever Hinge Pin Bushing
		(back) Set Screw
443C	9510	Presser Bar Lifter Hinge Stud Set Screw.
445C	9523	Starting Treadle Spacing Calles Cot
1100	0020	Starting Treadle Spacing Collar Set
446C	0510	Screw, for 150216
4400	9519	Thread (under) Thread Guide Holder Post
1500		Set Screw
4520	9506	Feed Dog Adjusting Screw, for 128784 and
		128862
452C	9506	Feed Lifting Eccentric Set Samou for

From the library of: Superior Sewing Machine & Supply LLC

No.	Plate	Name
4520	9506	Looper Carrier Driver Eccentric Set
		Screw, for 128641
4520	9506	Slack Thread Regulator Position Screw,
TOLO	5000	for 128589
1500	0500	
453C	9506	Feed Bar Hinge Pin Set Screw, for 128635
453C	9506	" Connection Set Screw, for 128520
453C	9506	" Rocking Frame Hinge Pin Bushing Set
		Screw
4530	9506	Feed Rocking Frame Hinge Pin Set Screw,.
		for 128533
454C	9510	Presser Bar Guide Bracket Set Screw, for
1010	0010	128580
4500	0517	Slack Thread Regulator Holder Crank
456C	9513	
		Tripping Point Bracket Set Screw, for
		128882
457C	9510	Presser Bar Guide Bracket Guide Set
		Screw
465C	9510	Presser Bar Lifting Lever Connecting Pin
		Set Screw, for 128583
465C	9510	Ruffling Blade Rock Shaft Collar Set
1000	0010	Screw, for 62562
F 0 7 1	0530	
563J	9510	Presser Foot Shank Adjusting Screw, for
		128861
574W	9513	Pressure Regulating Thumb Screw
590J	9510	Looper Thread Guard Screw, for 128768
624C	9519	Tension (upper thread) Releasing Shaft
		Crank Set Screw, for 54872
665J	9519	Edge Guide and Edge Folder Separating
0000	0010	Blade Screw, for 120887
COET	9519	Throat Plate Thread Retainer Screw, for
665J	9019	128809 and 128863
6790	9454	Looper Eccentric Sleeve Connection Ball
		Screw Stud, for 128624
725J	9506	Cloth Plate Slide Spring Screw, for
		128848 and 128860
743C	9510	Needle Bar Lever Hinge Pin Bushing
		(front) Set Screw
7690	9506	Feed Connection Clamping Screw, for
1000		128520
7010	9510	Looper Carrier Driver Eccentric Position
7910	9010	Screw, for 128641
7920	9510	011 Cup Screw, for 128568
802D	9510	Presser Bar Lifting Lever Hinge Screw
836C	9513	Ruffling Blade Regulator Bell Crank Con-
		necting Link Hinge Screw
857H	9513	Ruffling Blade Throw-out Lever Stop
		Screw, for 128858
8880	9506	Arm Rotary Shaft Bushing (intermediate)
		Set Screw
8960	9506	Looper Carrier Driver Connection Cap
9900	9000	
thalib	ant of	Superior Sewing Machine & Superior
	19000	C TE MACHINE THE COURSE WE INTERCOMPANY IN THE COURSE OF A COURSE

From the library of: Superior Sewing Machine & Supply LLC

128543.....

No.	Plate	Name
8960	9506	Needle Bar Lever Connecting Rod Cap
		(lower) Screw, for 128832
896C	9506	Puffling Plade Demilater Diters Det Mark
0000	3000	Ruffling Blade Regulator Pitman Rod Head
0000	0510	(lower) Cap Screw, for 128801
8980	9510	Looper Carrier Screw
9160	9519	Tension (under thread) Screw Stud, for
-		44209
948E	9522	Machine Screw, to fasten machine to base
		for 131320
997C	9519	Tension (under thread) Bracket Screw
1011F	9506	Cloth Plate Screw (left)
1011F	9506	Throat Plate Screw
10570	9510	Needle Bar Connecting Bracket Clamping
		Screw, for 128555
1057C	9510	Needle Bar Lever Connecting Rod Cap (up-
		per) Screw, for 128832
1064R	9523	Ruffler Knee Lifter Chain Guide Pulley
200 111	0000	Marine Concer Chain Guide Pulley
1095F	9506	Hinge Screw
10301	5000	Feed Connection Slide Block Sleeve Cap
11770	0510	Screw, for 128615
1133E	9510	Needle Bar Bushing (lower) Set Screw
1133E	9510	" " (upper) Set Screw
1133E	9510	Presser Bar Bushing (lower) Set Screw
1133E	9510	" " (upper) Set Screw
1143C	9506	Feed Regulator Set Screw, for 128527
1177E	9513	Ruffling Blade Holder Arm Clamping Screw
		for 128871
1177E	9513	Ruffling Blade Regulator Segment Clamp-
		ing Screw, for 128873
1198C	9519	Throat Plate Supporting Screw, for 128849
1235F	9519	Thread (under) Protector Screw
1237E	9513	Ruffling Blade Rock Shaft Bracket
		(front) Screw, for 128870
1239F	9510	(11010) Screw, 101 1200/0
12580	9506	Oil Cup Screw, for 128573
TENOOD	3000	Arm Rotary Shaft Collar Set Screw, for
12590	9510	128508
TENSC	3010	Needle Bar Lever Ball Screw Stud Set
17171	0535	Screw, for 128558
1313J	9513	Slack Thread Regulator Holder Crank
100.10		Tripping Point Screw, for 128883
13240	9506	Feed Rocking Frame Adjusting Screw, for
a la la la		128533
1343D	9523	Edge Folder (upper, right hand) Arm
		Holder Bracket Screw
1395D	9513	Ruffling Blade Regulator Bell Crank
		Hinge Screw
1425J	9513	Ruffling Blade Throw-out Lever Hinge
		Screw
1443J	9519	Edge Folder (lower, left hand) Screw, for
		120880
14000	0530	

From the library of: Superiod Sewing Machine & Supply LLC

Ne	Diete	
No.	Plate	Name
1520J	9454	Looper Eccentric Sleeve Connection Ball
1501 1	0510	Screw Stud Nut
1521J	9519	Thread (under) Eyelet Nut
1539W	9513	Pressure Regulating Thumb Screw Lock Nut
1547J	9519	Tension (upper thread) Releasing Shaft
		Stop Screw Nut
1560C	9519	Tension (under thread) Regulating Thumb
		Nut, for 44209
1664E	9510	Looper Eccentric Sleeve Connection Hinge
		Screw Nut, for 128665
1700J	9510	Presser Foot Shank Adjusting Screw Nut,
		for 128861
1720R	9513	Ruffling Blade Regulator Pitman Rod Nut
		(upper) for 128819
1723R	9513	Ruffling Blade Regulator Pitman Rod Nut
110011	0010	(lower) for 128819
1735R	9513	Ruffling Blade Regulator Wearing Block
TIOON	3010	Adjusting Screw Nut, for 128791
17750	0517	
1735R	9513	Ruffling Blade Tension Spring Adjusting
0100	0510	Screw Nut, for 128871
2102	9518	Tension (under thread) Disc
2102	9518	" (upper thread) Disc
2102	9518	Thread (upper) Nipper Disc
2718	9521	Starting Treadle Extension Screw Washer,
		for 150214
2762	9502	Starting Treadle Pitman Rod (upper) Col-
		lar with 362C, for 67821
2763	9528	Knee Lifter Rock Shaft, for 23767
2766	9528	" " " Knee Arm Hub with
		356C, for 6336
2767	9528	Knee Lifter Rock Shaft Knee Plate with
		356C, for 6336
2767	9528	Ruffler Knee Lifter Knee Plate with 3560
2770	9528	Knee Lifter Rock Shaft Stop Dog with
		356C, for 23767
4822	9526	Wrench for 1547 (Accessories)
4879	9521	Foot Lifter Chain Connecting Link
6055	9521	Starting Treadle Pitman Rod (upper)
		Spring Washer, for 67821
6335	9528	Knee Lifter Rock Shaft Knee Arm, for 6336
6336		Knee Lifter Rock Shaft Knee Arm complete
0000		for 23767, Nos. 2766, 2767 and 6335
0777	0500	
6337	9528	Knee Lifter Rock Shaft Lifting Bracket
8470		with two 356C, for 23767
6439		Foot Lifter Chain, 36 in. to 45 in., with
-	0500	56864 and 56865
7125	9528	Knee Lifter Rock Shaft Lifting Bracket
		Hook, for 23767
8908	9526	Wrench for 1520 (Accessories)
9525	9523	Thread Unwinder Thread Separator Bracket
the lik	nary of	Superior Sewing Masher to & Supply

From the library of: Superior Sewing Machine & Supply LLC

Arm Screw Washer, for 150061.....

		Nama
No.	Plate	Name
9842	9522	Machine Base Screw Stud Nut Washer, for 131320
10148	9518	Tension (under thread) Spring
12242	9528	Knee Lifter Rock Shaft Hanger with two
10040	3020	wood screws 1 in. No. 10, for 23767.
•15404		Trade Mark, for 128870
15405		" " Rivet, for 128870
17547	9518	Tension (under thread) Thread Guide
17547	9518	" (upper thread) Thread Guide
17830	9515	Ruffling Blade Tension Spring Position
		Pin, for 128871
18055	9510	Presser Foot Hinge Pin, for 128851
23767	9528	Knee Lifter Rock Shaft complete, Nos. 2763
		2770,6336,6337,7125 and two 12242
25303	9457	Presser Bar Ball, size 1/4 in., for 61477
27739	9500	Thread Unwinder Thread Cone (wood) for
		large cones, for 150062
27998	9520	Bench Stand Flap Hook and Eye (brass)
		with wood screw 1/2 in. No. 5, for
		79769
32572	9518	Tension (upper thread) Releasing Disc
32572	9518	Thread (upper) Nipper Releasing Disc
37563		Knee Lifter Chain, length 15 in., with
		56864 and 56865
38456	9511	Needle Bar Bushing (lower)
38456	9511	Presser Bar Bushing (upper)
. 38468	9457	" " Spring Stud
40247	9514	Ruffling Blade Holder Hinge Pin, for
•		128872
40247	9514	Ruffling Blade Regulator Pitman Rod Head
		(upper) Hinge Pin, for 128874
41036	9507	Feed Regulator 011 Pad (felt)
41538		Bench Stand Flush Bolt with Plate com-
		plete, for 79769, Nos. 126247, 126248
		and four brass wood screws 5/8 in.
10000		No. 4
42077	9511	Needle Bar Lever Connecting Rod Guide
42366	9507	Feed Bar 011 Pad (braided cotton)
44209		Tension (under thread) Screw Stud 916C with 1560C
46009	9517	Thread (upper) Eyelet
46681	9502	Starting Treadle Shaft Bracket, for 60502
46682	9502	" " Extension, for 150214
49013	9507	Arm Rotary Shaft Front Bearing Cil Pad
		(braided cotton)
49091	9491	Arm Side Cover 011 Tube with 49092, for
		128840
49092	9507	Arm Side Cover 011 Tube 011 Pad (felt)
		for 49091
49092	9507	Cloth Plate Oil Tube Packing (felt) for
		128513

From the library of: Superior Sewing Machine & Supply LLC

No.	Plate	Name
50083C	9519	Edge Folder (upper, right hand) Arm
		Holder Set Screw, for 128812
50128F	9513	Ruffling Blade Regulator Bell Crank Stop
001001	0010	Screw
503500	0517	Slack Thread Regulator Set Screw, for
50150C	9513	
		128589
50154E	9519	Throat Plate Holder Screw
50282E	9510	Needle Bar Lever Set Screw, for 128558
50326C	9519	Tension (upper thread) Screw Stud, for
		59539
50370J	9510	Needle Bar Connecting Link Hinge Pin Set
		Screw, for 128555 and 128558
50379F	9510	Looper Set Screw, for 128640
		Needle Set Screw, for 128767
50379F	9510	
50379F	9510	Ruffling Blade Holder Hinge Pin Set
		Screw, for 128871
50379F	9510	Ruffling Blade Regulator Pitman Rod Head
		(upper) Hinge Pin Set Screw, for
		128791
50379F	9510	Thread (upper) Take-up Set Screw, for
		128555
50473F	9506	Cloth Plate Screw (right)
	9523	Starting Treadle Extension Screw, for
50581R	9020	150214
		Presser Bar Lifter Stop Screw
50603J	9510	Presser Bar Lilter Stop Sciew
509410	9506	Feed Regulating Screw, for 128528
50942E	9510	Looper Eccentric Sleeve Connection Hinge
		Screw, for 128665
50943C	9511	Needle Bar Lever Ball Screw Stud, for
		128826
50944E	9519	Tension (under thread) Bracket Screw
		Stud
50945C	9519	Thread (upper) Eyelet Screw Stud, for
509450	5015	46009
	0500	Arm Rotary Shaft Bushing (front) Set
509990	9506	Arm Rotary Shart Bushing (Irone) See
		Screw
50999J	9506	Feed Regulator Bushing Set Screw
510290	9519	Thread (upper) Nipper Screw Stud, for
		128714
51065C	9513	Ruffling Blade Holder Arm Position Screw
		for 128871
511370	9510	Looper Eccentric Set Screw, for 128728
515700	9519	Tension (upper thread) Regulating Thumb
515700	5015	Nut, for 59539
	0510	Thread (upper) Nipper Regulating Thumb
515700	9519	
		Nut, for 128714
51576E	9522	Machine Base Screw Stud Nut, for 131320
51871	9457	Presser Bar Lifter Roller and Stud, for
		128583
54007	9491	Arm Rotary Shaft Bushing (intermediate)
and the second second		for 54089

From the library of Superior Stewing Machine & Supply LLC

No.	Plate	Name
54089		Arm Rotary Shaft Bushing (intermediate)
		54007 with 64508 and 64805
54477	9522	Machine Base Screw Stud, to fasten base
		to table, for 131320
54648	9507	Needle Bar Lever Hinge Pin Bushing Oil
		Pad (braided cotton)
54648	9507	Ruffling Blade Regulator Pitman Rod Head
		(lower) 011 Pad (braided cotton) for
		128819
54872	9518	Tension (upper thread) Releasing Shaft
		Crank with 624C
54988	9518	Tension (upper thread) Releasing Pin
54989	9518	""" "Shaft
55515	9507	Looper Eccentric Sleeve Connection Oil
		Hole Packing (braided cotton) for
		128665
56864	9521	Foot Lifter Chain Hook (large) for 6439.
56864	9521	Knee Lifter Chain Hook (large) for 37563
56865	9521	Foot Lifter Chain Hook (small) for 6439.
56865	9521	Knee Lifter Chain Hook (small) for 37563
56865	9521	Ruffler Knee Lifter Chain Hook, for
		128814
57225	9453	Feed Bar Hinge Pin, for 128707
57235	9508	" Rocking Frame Hinge Pin Bushing
57244	9511	Needle Bar (hollow) for 128766
57258	9457	Presser Bar Lifter Hinge Stud
59535	9518	Tension (upper thread) Spring
59537	9518	" " " Bushing
		(large)
59537	9518	Thread (upper) Nipper Spring Bushing
		(large)
59538	9518	Tension (upper thread) Spring Bushing
		(small)
59538	9518	Thread (upper) Nipper Spring Bushing
		(small)
59539		Tension (upper thread) Screw Stud 503260
		with 51570C
60502		Starting Treadle Shaft Bracket 46681
		with two wood screws 1 in. No. 14.
		for 150217
60656	9520	Bench Stand Hinge, for 79769
61041	9509	Looper Thread Guard Pin, for 128768
61046	9457	Presser Bar Bushing (lower)
61075	9457	" Lifting Lever Connecting Pin
61477	9457	" " with 25303
62164	9498	Ruffler Knee Lifter Chain Guide Pulley
62562	9514	Ruffling Blade Rock Shaft Collar with
04500		two 465C
64508	9507	Arm Rotary Shaft Bushing (intermediate)
		Oil Pad (braided cotton) long, for
		5 4(1)(1)

From the library of: Superior Sewing Machine & Supply LLC

No. Plate Name 64305 9507 Arm Rotary Shaft Bushing (intermediate) 011 Pad (braided cotton) short, for 54089			
011 Pad (braided cotton) short, for 54089	No.	Plate	
54089	64805	9507	Arm Rotary Shaft Bushing (intermediate)
67819 9502 Starting Treadle Pitman Rod (lower) for 67821			Oil Pad (braided cotton) short, for
67821			54089
67820 9502 Starting Treadle Pitman Rod (upper) for 67821	67819	9502	Starting Treadle Pitman Rod (lower) for
67821 9502 Starting Treadle Pitman Rod complete for 150216, Nos.2762, 6055, 67819,67820, 80223 and 150208			
67821 9502 Starting Treadle Pitman Rod complete for 150218, Nos.2762, 6055, 67819,67820, 80223 and 150208	67820	9502	Starting Treadle Pitman Rod (upper) for
150216, Nos.2762, 6055, 67819,67820, 80223 and 150208			67821
68547 9526 Wrench for 1324 (Accessories)	67821	9502	
68547 9526 Wrench for 1324 (Accessories)			
 79769 Bench Stand with 27998, two each 41538, 126849, three wood screws 1 1/4 in. No.12, four each 60656, wood screws 1 1/4 in. No.12, four each 60656, wood screws 5/8 in.No.6 and sixteen wood screws 5/8 in.No.7 80223 9502 Starting Treadle Pitman Rod Clamp with 361C, for 67821 120341 9526 Tweezers (curved) Accessories 120343 9526 Oiler (copper plated) with 120345 (Accessories) 120345 9526 Oiler Spout, 4 1/2 in. long, for 120344 (Accessories) 120345 9526 Oiler Spout, 4 1/2 in. long, for 120344 (Accessories) 120345 9526 Screw Driver (large) Accessories 120643 9525 Hand Ruffling Blade (Accessories) 120643 9525 Edge Folder (lower, left hand) on Shank, for folding body of material 120880 9498 Edge Folder (upper, right hand) for folding and attaching the flounce to body of material 120883 9498 " " " " " " " " " " " " " " " " " " "			80223 and 150208
126849, three wood screws 1 1/4 in.No.12, four each 60656, wood screws1 1/4 in.No.10, eight wood screws5/8 in.No.6 and sixteen wood screws5/8 in.No.7	68547	9526	
No.12,four each 60656,wood screws1 1/4 in.No.10, eight wood screws5/8 in.No.6 and sixteen wood screws5/8 in.No.7802239502Starting Treadle Pitman Rod Clamp with361C, for 678211203419526120344952601ler (copper plated) with 120345 (Acccessories)1203459526120345952601ler Spout, 4 1/2 in. long, for 120344(Accessories)12044095261206439525Hand Ruffling Blade (Accessories)1206439525Hand Ruffling Blade (Accessories)1208809498Edge Folder (lower, left hand) on Shank, for folding body of material.1208819498Edge Folder (upper, right hand) for folding and attaching the flounce to body of material.1208829498Edge Guide, for baby ruffling.1208839498" " " " " " Ex- tension.1208849498Edge Guide, for baby ruffling.1208859498" " " " " Separating Blade.1208679498Blade.1208679498Ruffling Attachment complete, for attach- ing baby ruffles and flounces to body of material, Nos. 120881, 120884 to 120886, two 665J and four 228J.121089526Screw Driver (small) Accessories.1208679498Blade.1208679498Blade.1208679498Blade.1208679498Bla	79769		Bench Stand with 27998, two each 41538,
<pre>1 1/4 in.No.10, eight wood screws 5/8 in.No.6 and sixteen wood screws 5/8 in.No.7</pre>			126849, three wood screws 1 1/4 in.
5/8 in.No.6 and sixteen wood screws 5/8 in.No.7			No.12, four each 60656, wood screws
5/8 in.No.7			1 1/4 in.No.10, eight wood screws
80223 9502 Starting Treadle Pitman Rod Clamp with 361C, for 67821 120341 9526 Tweezers (curved) Accessories 120344 9526 Oiler (copper plated) with 120345 (Accessories) 120345 9526 Oiler Spout, 4 1/2 in. long, for 120344 (Accessories) 120345 9526 Screw Driver (large) Accessories 120643 9525 Hand Ruffling Blade (Accessories) 120643 9525 Hand Ruffling blade (Accessories) 120643 9525 Hand Ruffling body of material 120643 9525 Hand Ruffling body of material 120880 9498 Edge Folder (lower, left hand) on Shank, for folding and attaching the flounce to body of material 120881 9498 Edge Folder (upper, right hand) for folding and attaching the flounce to body of material 120882 9498 Edge Guide, for baby ruffling 120883 9498 " " " " " Extension			5/8 in.No.6 and sixteen wood screws
3610, for 67821			5/8 in.No.7
120341 9526 Tweezers (curved) Accessories 120344 9526 Oiler (copper plated) with 120345 (Acccessories) 120345 9526 Oiler Spout, 4 1/2 in. long, for 120344 (Accessories) 120440 9526 Screw Driver (large) Accessories 120643 9525 Hand Ruffling Blade (Accessories) 120843 9525 Hand Ruffling Blade (Accessories) 120881 9498 Edge Folder (lower, left hand) on Shank, for folding and attaching the flounce to body of material 120882 9498 Edge Golder (upper, right hand) Arm 120883 9498 Edge Guide, for baby ruffling 120884 9498 Edge Guide, for baby ruffling 120885 9498 " " " " " Separating Blade 120886 9498 " " " " Separating Blade	80223	9502	Starting Treadle Pitman Rod Clamp with
1203449526Oiler (copper plated) with 120345 (Ac-cessories)1203459526Oiler Spout, 4 1/2 in. long, for 120344 (Accessories)1204409526Screw Driver (large) Accessories1206439525Hand Ruffling Blade (Accessories)1208439525Hand Ruffling Blade (Accessories)1208449526Screw Driver (large) Accessories)1208459525Hand Ruffling Blade (Accessories)1208469526Screw Driver (large) Accessories)120847120880to 120886, for 1208871208809498Edge Folder (lower, left hand) on Shank, for folding body of material1208819498Edge Folder (upper, right hand) for folding and attaching the flounce to body of material1208829498Edge Folder (upper, right hand) Arm " " " " " " " Ex- tension1208849498Edge Guide, for baby ruffling1208859498" " " " " Separating Blade1208869498" " " " Separating Blade1208879498Ruffling Attachment complete, for attach- ing baby ruffles and flounces to 			361C, for 67821
cessories)12034595260iler Spout, 4 1/2 in. long, for 120344 (Accessories)1204409526Screw Driver (large) Accessories1206439525Hand Ruffling Blade (Accessories)1206439525Hand Ruffling Blade (Accessories)1208409498Edge Folder (lower, left hand) on Shank, for folding body of material1208819498Edge Folder (upper, right hand) for folding and attaching the flounce to body of material1208829498Edge Folder (upper, right hand) Arm in " " " " " Ex- tension1208849498Edge Guide, for baby ruffling1208859498" " " " " Separating Blade1208879498Ruffling Attachment complete, for attach- ing baby ruffles and flounces to body of material, Nos. 120881, 120884 to 120886, two 665J and four 228J1211089526Screw Driver (small) Accessories122489520" " " " Plate, for 41538.128499520" " " " " Plap Hinge with four wood	120341	9526	
1203459526Oiler Spout, 4 1/2 in. long, for 120344 (Accessories)1204409526Screw Driver (large) Accessories1206439525Hand Ruffling Blade (Accessories)1206439525Hand Ruffling Blade (Accessories)1208409498Edge Folder (lower, left hand) on Shank, for folding body of material1208819498Edge Folder (lower, left hand) on Shank, for folding and attaching the flounce to body of material1208829498Edge Folder (upper, right hand) Arm1208839498Edge Guide, for baby ruffling1208849498Edge Guide, for baby ruffling1208859498" " " " " " Separating Blade1208879498Ruffling Attachment complete, for attach- ing baby ruffles and flounces to body of material, Nos. 120881, 120884 to 120886, two 665J and four 228J121089526Screw Driver (small) Accessories1220849520" " " " " " " " " " " "	120344	9526	Oiler (copper plated) with 120345 (Ac-
<pre>(Accessories)</pre>			cessories)
1204409526Screw Driver (large) Accessories1206439525Hand Ruffling Blade (Accessories)Nos. 120880 to 120886, for 1208871208809498Edge Folder (lower, left hand) on Shank, for folding body of material1208819498Edge Folder (upper, right hand) for folding and attaching the flounce to body of material1208829498Edge Folder (upper, right hand) Arm for folding and attaching the flounce to body of material1208829498Edge Folder (upper, right hand) Arm for for baby ruffling1208839498" " " " " " " " " " " " " " " " " " "	120345	9526	
1206439525Hand Ruffling Blade (Accessories)Nos. 120880 to 120886, for 1208871208809498Edge Folder (lower, left hand) on Shank, for folding body of material1208819498Edge Folder (upper, right hand) for folding and attaching the flounce to body of material1208829498Edge Folder (upper, right hand) Arm l208831208849498Edge Folder (upper, right hand) Arm " " " " " " " " " " " " " " " " " " "			
Nos. 120880 to 120886, for 1208871208809498Edge Folder (lower, left hand) on Shank, for folding body of material1208819498Edge Folder (upper, right hand) for folding and attaching the flounce to body of material1208829498Edge Folder (upper, right hand) Arm " " " " " " " " Ex- tension1208849498Edge Guide, for baby ruffling " " " " " " " Ex- tension1208859498Edge Guide, for baby ruffling Blade1208869498Edge Guide, for baby ruffling " " " " " " " " " " " " " " " " " " "	120440	9526	
1208809498Edge Folder (lower, left hand) on Shank, for folding body of material1208819498Edge Folder (upper, right hand) for folding and attaching the flounce to body of material1208829498Edge Folder (upper, right hand) Arm " " " " " " " " " " Ex- tension1208849498Edge Guide, for baby ruffling " " " " " " " Ex- tension1208859498Edge Guide, for baby ruffling " " " " " " " " Separating Blade1208879498Edge Guide, for baby ruffling to body of material.Nos.120881, 120884 to 120886, two 665J and four 228J121089526Screw Driver (small) Accessories L262471208249520" " " " " Plate, for 41538. " " " " " " " "	120643	9525	Hand Ruffling Blade (Accessories)
1208809498Edge Folder (lower, left hand) on Shank, for folding body of material1208819498Edge Folder (upper, right hand) for folding and attaching the flounce to body of material1208829498Edge Folder (upper, right hand) Arm " " " " " " " " " " Ex- tension1208849498Edge Guide, for baby ruffling " " " " " " " Ex- tension1208859498Edge Guide, for baby ruffling " " " " " " " " Separating Blade1208879498Edge Guide, for baby ruffling to body of material.Nos.120881, 120884 to 120886, two 665J and four 228J121089526Screw Driver (small) Accessories L262471208249520" " " " " Plate, for 41538. " " " " " " " "			
1208819498for folding body of material folding and attaching the flounce to body of material1208829498Edge Folder (upper, right hand) for folding and attaching the flounce to body of material1208829498Edge Folder (upper, right hand) Arm " " " " " " " " " " " " " " " " " " "		Nos.	120880 to 120886, for 120887
1208819498for folding body of material folding and attaching the flounce to body of material1208829498Edge Folder (upper, right hand) for folding and attaching the flounce to body of material1208829498Edge Folder (upper, right hand) Arm " " " " " " " " " " " " " " " " " " "			
1208819498Edge Folder (upper, right hand) for folding and attaching the flounce to body of material1208829498Edge Folder (upper, right hand) Arm " " " " " " " " " " Ex- tension1208849498Edge Guide, for baby ruffling " " " " " " " Ex- tension1208859498" " " " " " " " " " Ex- tension1208869498" " " " " " " Separating Blade1208879498Ruffling Attachment complete, for attach- ing baby ruffles and flounces to body of material, Nos. 120881, 120884 to 120886, two 665J and four 228J121089526Screw Driver (small) Accessories1225859510Arm Side Cover Position Pin1262479520" " " " " Plate, for 41538.1268499520" " " " " " " " " "	120880	9498	
folding and attaching the flounce to body of material 120882 9498 Edge Folder (upper, right hand) Arm 120883 9498 " " " " " Ex- tension 120884 9498 Edge Guide, for baby ruffling 120885 9498 " " and Edge Folder Bracket 120886 9498 " " " " " Separating Blade 120887 9498 Ruffling Attachment complete, for attach- ing baby ruffles and flounces to body of material, Nos. 120881, 120884 to 120886, two 665J and four 228J 12108 9526 Screw Driver (small) Accessories 122585 9510 Arm Side Cover Position Pin 126247 9520 Bench Stand Flush Bolt, for 41538 126248 9520 " " Plate, for 41538.			
body of material 120882 9498 Edge Folder (upper, right hand) Arm 120883 9498 " " " " " " " " " " " " " " 120884 9498 Edge Guide, for baby ruffling " " " " " " " " " Ex- 120885 9498 Edge Guide, for baby ruffling Edge Folder Bracket 120886 9498 " " " " " " Separating 120886 9498 " " " " " Separating 120887 9498 Ruffling Attachment complete, for attach- 120886 to 120886, two 665J and four 228J 120886, two 665J and four 228J 121108 9526 Screw Driver (small) Accessories 128247 9520 Bench Stand Flush Bolt, for 41538 126248 9520 " " Plate, for 41538. 126248 9520 " " Flap Hinge with four wood <td>120881</td> <td>9498</td> <td></td>	120881	9498	
120882 9498 Edge Folder (upper, right hand) Arm 120883 9498 " " " " " " " Ex-			
120883 9498 " " " " " " " " Ex- tension 120884 9498 Edge Guide, for baby ruffling 120885 9498 " and Edge Folder Bracket 120886 9498 " " " " Separating 120887 9498 Ruffling Attachment complete, for attach- ing baby ruffles and flounces to body of material, Nos. 120881, 120884 to 120886, two 665J and four 228J 121108 9526 Screw Driver (small) Accessories 122565 9510 Arm Side Cover Position Pin 126247 9520 Bench Stand Flush Bolt, for 41538 126248 9520 " " " Plate, for 41538.			
tension			
120884 9498 Edge Guide, for baby ruffling 120885 9498 " " and Edge Folder Bracket 120886 9498 " " " " " Separating 120887 9498 Ruffling Attachment complete, for attach- ing baby ruffles and flounces to body of material, Nos. 120881, 120884 to 120886, two 665J and four 228J 121108 9526 Screw Driver (small) Accessories 122565 9510 Arm Side Cover Position Pin 126247 9520 Bench Stand Flush Bolt, for 41538 126248 9520 " " " Plate, for 41538.	120883	9498	
120885 9498 " " and Edge Folder Bracket 120886 9498 " " " " " Separating Blade Blade 120887 9498 Ruffling Attachment complete, for attach- ing baby ruffles and flounces to body of material, Nos. 120881, 120884 to 120886, two 665J and four 228J 121108 9526 Screw Driver (small) Accessories 122565 9510 Arm Side Cover Position Pin 126247 9520 Bench Stand Flush Bolt, for 41538 126248 9520 " " " Plate, for 41538.			
120886 9498 " " " " " " Separating Blade 120887 9498 Ruffling Attachment complete, for attach- ing baby ruffles and flounces to body of material, Nos. 120881, 120884 to 120886, two 665J and four 228J 121108 9526 Screw Driver (small) Accessories 122565 9510 Arm Side Cover Position Pin 126247 9520 Bench Stand Flush Bolt, for 41538 126248 9520 " " Plate, for 41538.			
120886 9498 Blade 120887 9498 Ruffling Attachment complete, for attach- ing baby ruffles and flounces to body of material, Nos. 120881, 120884 to 120886, two 665J and four 228J 12108 9526 Screw Driver (small) Accessories 122565 9510 Arm Side Cover Position Pin 126247 9520 Bench Stand Flush Bolt, for 41538 126248 9520 " " Plate, for 41538.			
1208879498Ruffling Attachment complete, for attach- ing baby ruffles and flounces to body of material, Nos. 120881, 120884 to 120886, two 665J and four 228J1211089526Screw Driver (small) Accessories1225659510Arm Side Cover Position Pin1262479520Bench Stand Flush Bolt, for 415381262489520""1268499520""	120886	9498	Deparating
ing baby ruffles and flounces to body of material,Nos.120881,120884 to 120886,two 665J and four 228J 121108 9526 Screw Driver (small) Accessories 12655 9510 Arm Side Cover Position Pin 126247 9520 Bench Stand Flush Bolt, for 41538 126248 9520 " " Plate, for 41538. 126849 9520 " " Flap Hinge with four wood			
body of material, Nos. 120881, 120884 to 120886, two 665J and four 228J 121108 9526 Screw Driver (small) Accessories 122565 9510 Arm Side Cover Position Pin 126247 9520 Bench Stand Flush Bolt, for 41538 126248 9520 """ Plate, for 41538. 126849 9520	120887	9498	Ruffling Attachment complete, for attach-
to 120886, two 665J and four 228J 121108 9526 Screw Driver (small) Accessories 122565 9510 Arm Side Cover Position Pin 126247 9520 Bench Stand Flush Bolt, for 41538 126248 9520 " " 126849 9520 " "			
121108 9526 Screw Driver (small) Accessories 122565 9510 Arm Side Cover Position Pin 126247 9520 Bench Stand Flush Bolt, for 41538 126248 9520 " " 126849 9520 " " 126849 9520 " "			
122565 9510 Arm Side Cover Position Pin 126247 9520 Bench Stand Flush Bolt, for 41538 126248 9520 " " " Plate, for 41538. 126849 9520 " " Flap Hinge with four wood	101100	0506	
126247 9520 Bench Stand Flush Bolt, for 41538 126248 9520 " " Plate, for 41538. 126849 9520 " " Flap Hinge with four wood			
126248 9520 " " Plate, for 41538. 126849 9520 " " Flap Hinge with four wood			
126849 9520 " Flap Hinge with four wood			

From the library of: Superior Sewing Machine & Supply LLC

No.	Plate	Name
127848	9516	Ruffling Blade Regulator Pitman Rod Head
		(lower) 011 Cup, for 128819
128502	9491	Arm Back Cover
128504	9491	" Rotary Shaft Ball Bearing, for 128824
128507	9508	" " Bushing (front)
128508	9454	" " Collar with two 1258C
128510	9491	Balance Wheel and Ruffling Eccentric
		Cover
128513	9508	Cloth Plate 011 Tube with 49092, for oil-
		ing Feed Connecting (forked) for
		128849
128518	9508	Feed Bar Wearing Block
128519	9454	" " Plate, for 128636
128520	9453	" Connection (forked) with 453C and
		769C, for 128615
128521	9508	Feed Connection Slide Block Section, for
		128615
128522	9508	Feed Connection Slide Block Sleeve, for
100500	0500	128615
128526	9508	Feed Regulating Screw Plate, for 128528
128527 128528	9524	" Regulator with two 1143C, for 128528
120220		Feed Regulator complete for 128615, Nos.
		391J, 399J, 50941C, 128526, 128527, 128530 and 128531
128529	9457	Feed Regulator Bushing
128530	9508	" " Slide Block, for 128528.
128531	9508	" " " Stop, for
20001	0000	128528
128532	9508	Feed Regulator Slide Block Washer, for
		128615
128533	9453	Feed Rocking Frame with two each 453C
		and 1324C, for 128707
128534	9453	Feed Rocking Frame Hinge Pin
128537	9509	Looper Carrier Driver, for 128663
128543	9454	" " Holder with two 896C, for
		128663
128544	9453	Looper Carrier Rock Shaft, for 128663
128545	9453	" " " Hinge Pin, for
		128663
128546	9454	Looper Carrier Rock Shaft Nut, for 128663
128547	9454	" " " " Clamp with
100540	0454	175J, for 128663
128549	9454	Looper Eccentric Sleeve, for 128665
128550	9454	Connection with
128551	9454	two 175E, for 128624
100001	9404	Looper Eccentric Sleeve Connection Ball
128554	9511	Screw Stud Nut Lock Washer Needle Bar Bushing (upper)
128555	9511	" " Connecting Bracket with 1057C
		50370J and 50379F, for 128713
128556	9511	Needle Bar Connecting Links for 926713anl

From the library of: ชิยุปิยศอร์ ระพรกษาเป็นสุดที่สุด

No	Diete	Nomo
No.	Plate	Name Needle Bar Connecting Link Hinge Pin for
128557	9511	Needle Bar Connecting Link Hinge Pin, for 128618 and 128713
100550	0504	Needle Bar Lever with 50282E,50370J and
128558	9524	two 1259C, for 128618
128562	9453	Needle Bar Lever Hinge Pin
128563	9508	" " " " Bushing (back)
128564	9508	" " " " " (front)
•128567		011 Cup, for 128568
128568	9512	Oil Cup complete, for oiling Looper Ec-
		centric Sleeve Connection, Nos. 128567
		and 128569 to 128571
128569	9500	011 Cup Pad (braided cotton) for 128568
		and 128573
•128570		011 Cup Tube, for 128568
128571	9507	" " " Wick (braided cotton) for
		128568
128571	9507	Oil Cup Tube Wick (short) braided cotton
		for 128573
•128572		011 Cup, for 128573
128573	9500	Oil Cup complete, for oiling Looper Car-
		rier Driver Connection, Nos. 128569,
		128571, 128572, 128574 to 128576 and
		132556
•128574		011 Cup Bracket, for 128573
•128575		" " Tube (long) for 128573
• 128576		(31010) 101 1200/0
•128577	0457	" Tube, for 128725 Presser Bar Guide Bracket with 175C and
128580	9457	454C
128581	9457	Presser Bar Guide Bracket Guide
128582	9457	" " Lifter
128583	9457	" " Lifting Bracket with 4650
100000	0101	and 51871
128584	9524	Presser Bar Lifting Lever
128588	9515	Slack Thread Regulator
128589	9515	" " Holder with 4520
		and 50150C
128592	9518	Tension (upper thread) Bracket
128593	9518	" " Releasing Shaft
		Crank Connecting Link
128604	9517	Thread (upper) Nipper Regulator
128605	9517	" " Releasing Pin
128606	9517	Thread Guide
128612	9525	Throat Plate Holder
128615		Feed Connection 128520 with 1095F, 128522 128528, 128532 and two 128521
128618		Needle Bar Lever 128558 with 128557 and
100010		128713
128619	9507	Arm Rotary Shaft Ball Bearing Case Cap
		Pad (felt) for 128781
128621	9509	Looper Carrier Driver Connection com-
the libra	ary of: Si	uperior Sewing Machine & Supply LLC
		and two 142E

and two 142E.....

From

No.	Plate	Name
128624		Looper Eccentric Sleeve Connection
		128550 with 679C, for 128665
128630		Looper Carrier Driver Connection with
		four 896C, for 128621
128631		Looper Carrier Driver Connection End
		Bearing, for 128621
128635	9453	Feed Bar with two 453C, for 128636
128636		" " 128635 with 128579 and two 190E
		for 128707
128638	9454	Feed Lifting Eccentric with two 4520
128640	9509	Looper Carrier with two 50379F, for
		128660
128641	9509	Looper Carrier Driver Eccentric with
		791C and two 452C, for 128663
128643	9509	Looper Thread Guide, for 128660
128649	9518	Tension (under thread) Bracket
128650	9517	Thread (under) Eyelet
128656	9517	" (upper) Nipper Spring
128660		Looper Carrier 128640 with 228J and
128663		128643
120000		Looper Carrier Driver Connection 128621
		with 128537, 128543 to 128547 and
128665		128641, for 128827 Looper Eccentric 128728 with 1664E,
100000		50942E, 128549, 128624 and two 55515
128702	9509	Looper Thread Guard, for 128768
128707		Feed Bar 128636 with 57225 and 128533
128713		Needle Bar Connecting Bracket 128555
		with 128556 and 128557, for 128618
128714		Thread (upper) Nipper Screw Stud 510290
		with 51570C
128722	9517	Thread (upper) Take-up
128724	9492	Throat Plate Thread Retainer, for 128809
		and 128863
128725	9512	011 Tube Bracket and Thread Guide with
		49092 and 128577
128728	9454	Looper Eccentric with two 51137C, for
		128665
128742	9500	Presser Bar Lifting Lever Spring
128751	9517	Thread (under) Thread Guide, for one
100750	0515	thread, for 128867
128752	9517	Thread (under) Thread Guide, for two
128766		threads, for 128867
128767	9512	Needle Bar 57244 with 128767
128768	9509	" Clamp with two 50379F, for 128766 Looper (self threading) with 590J,61041
200100	0000	and 128702
128771	9500	Threading Wire, for self threading loop-
		ers (Accessories)
128779	9528	Arm Rotary Shaft, for 128826
128780	9491	" " Ball Bearing Case, for

From the library of: Superior Sewing Machine & Superior LLC

No.	Plate	Name
128781	9491	Arm Rotary Shaft Ball Bearing Case Cap
		with 128619, for 128824
128782	9491	Balance Wheel and Ruffling Eccentric, 2
		in. pulley, with two 430C, for 128828
128783	9524	Belt Guard
128784	9493	Feed Dog, 18 teeth (16 teeth to the inch)
	0.000	with 452C, for 3/16 in. to 5/16 in.
		gauges, for 128809
128791	9514	Ruffling Blade Regulator with 442C, 1735R
THOTOT	0014	50379F, 128798 and four 223F, for
		128874
128792	9525	Ruffling Blade Regulator Bell Crank
128793	9514	
120700	5014	noting Link Con-
128794	9516	necting Link
120/54	9010	Ruffling Blade Regulator Bell Crank
128795	0510	Spring
128793	9516	Ruffling Blade Regulator Bell Crank Stop
•128798	9515	" Indicator Plate Screw Washer
128799		Blade Regulator Cap, for 128/91.
159,199	9516	" " Pitman Rod, for
100001	0510	128819
128801	9516	Ruffling Blade Regulator Pitman Rod Head
100000	0510	(lower) with two 896C, for 128819
128802	9516	Ruffling Blade Regulator Pitman Rod Head
100004	0514	(upper) for 128819
128804	9514	Ruffling Blade Regulator Wearing Block,
100000	0535	for 128874
128808	9515	Ruffling Blade Tension Spring, for 128872
128809	9493	Throat Plate with 128724 and two 665J,
		for 3/16 in.to 5/16 in.gauges, for
100011	0400	128784
128811	9498	Edge Folder (upper, right hand) Arm
100010		Holder
128812	9498	Edge Folder (upper, right hand) Arm
100015		Holder Bracket with two 50083C
128813	9498	Ruffler Knee Lifter Bracket with two
100014		wood screws 1 in. No. 12
128814		Ruffler Knee Lifter Chain, 17 in.long,
100015	0400	with two 56865
128815	9498	Ruffler Knee Lifter Chain Guide Pulley
		Bracket with two wood screws 1 in.
100010	9498	No. 12
128816		Ruffler Knee Lifter Knee Arm
128817	9498	Bracket
100010		with 356C
128819		Ruffling Blade Regulator Pitman Rod
		128799 with 1720R, 1723R, 54648, 127848
100004		128801 and 128802, for 128828
128824		Arm Rotary Shaft Ball Bearing Case
		128780 with 128504, 128781 and three
n the lih	rary of	Superior Sewind Machine & Supply

From the library of: Superior Sewing Machine & Supply LLC

128832, for 128827.....

No.	Plate	Name
128827		Arm Rotary Shaft 128826 with 128663
128828		Ruffling Blade Regulator Pitman Rod
		128819 with 128782
128829	9527	Thread (under) Protector
128832	9524	Needle Bar Lever Connecting Rod with
		128843,128845 and two each 896C and
		1057C, for 128826
128839	9491	Arm Side Cover, for 128840
128840	9491	" " 128839 with 49091
128843	9511	Needle Bar Lever Connecting Rod Oil Cup,
		for 128832
128845	9507	Needle Bar Lever Connecting Rod 011 Pad
100010	0505	(braided cotton) for 128832
128846	9527 9527	Cloth Plate, for 128849
128847	9527	" " Slide, for 128848
128848		Cloth Plate Slide complete, Nos. 128847, two 134305 and four 725J, for 128849.
128849		Cloth Plate complete, Nos. 128513, 128846,
120049		128848 and two 1198C
128850		Presser Foot Plate, for 128851
128851	9492	Presser Foot (hinged) complete, Nos. 237J,
110001	0 102	18055,128850,128855 and 128861
128852	9514	Ruffling Blade
128853	9514	" " Holder with 226J, for
		128872
128855	9492	Ruffling Blade Lifter, for 128851
128856	9514	" " Lifting Arm, for 128872
128857	9515	" " Throw-out Lever
128858	9515	" Indicator Plate with 857H
128859	9527	Cloth Plate Slide, for 128860
128860		Cloth Plate Slide complete, for attaching
		ruffle to the center of material,
100001		Nos.128859, two 134305 and four 725J.
128861		Presser Foot Shank with 563J and 1700J,
100000	. 0400	for 128851
128862	9492	Feed Dog, 18 teeth (16 teeth to the inch) with 452C, for 3/16 in.and 1/4 in.
		gauges, for 128863, for turning
		corners
128863	9492	Throat Plate with 128724 and two 665J,
100000		for 3/16 in.and 1/4 in.gauges,for
•		128862
128865	9517	Thread (under) Thread Guide Holder with
		two 1498C, for 128867 Thread (under) Thread Guide Holder Post,
128866	9517	Thread (under) Thread Guide Holder Post,
		for 128867
128867		Thread (under) Thread Guide complete,
		Nos.128751,128752,128865 and 128866.
•128870		Arm, upper and lower (solid) with 135E,
		1237E, 15404, 128876, 128877 and two

From the library of: Superior Sewing Machine & Supply LLC

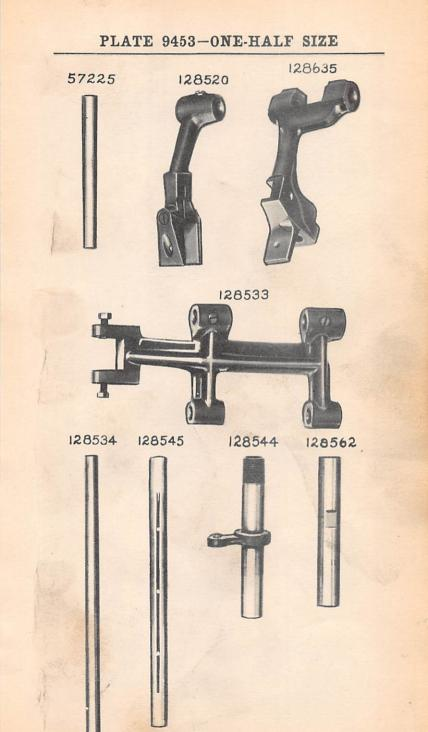
No.	Plate	Name
128871	9514	Ruffling Blade Holder Arm with 171F,226J
		1177E, 1735R, 17830, 50379F and 51065C,
		for 128872
128872		Ruffling Blade Holder Arm 128871 with
	1	40247,128808,128853,128856 and two
	/	228J
128873 (9525	Ruffling Blade Regulator Segment with
200000	0020	1177E, for 128874
128874		Ruffling Blade Regulator Segment 128873
120014		with 209F, 40247, 128791 and 128804
128875	9528	Ruffling Blade Rock Shaft (hollow)
•128876	9525	" " " Bracket (back)
		for 128870
•128877	9525	Ruffling Blade Rock Shaft Bracket(front)
		for 128870
128878	9515	Slack Thread Regulator Holder Crank with
		175J
128879	9521	Slack Thread Regulator Holder Crank
100010	0001	Plunger, for 128883
128880	9521	Slack Thread Regulator Holder Crank
120000	9081	
100001	0503	Plunger Spring, for 128883
128881	9521	Slack Thread Regulator Holder Crank
		Tripping Point, for 128883
128882	9521	Slack Thread Regulator Holder Crank
		Tripping Point Bracket with 456C, for
		128883
128883		Slack Thread Regulator Holder Crank
		Tripping Point Bracket 128882 with
		128879 to 128881 and two 1313J
131019	9522	Machine Base Oil Pipe, for 131320
131020	9522	" " " Valve,for 131320
131279	9522	" Cushion (felt) for 131320
131320		Machine Base complete, Nos. 131019, 131020,
101020		131340, three each 9842, 51576E, 54477
101040	0500	and four each 948E and 131279
131340	9528	Machine Base, for 131320
132556	9507	011 Cup Tube Wick (long) braided cotton,
		for 128573
134305	9508	Cloth Plate Slide Spring, for 128848 and
		128860
• 150057		Thread Unwinder Thread Separator, for
		150058
.150058	9505	Thread Unwinder Thread Separator 150057
		with 150059, for 150061
•150059		Thread Unwinder Thread Separator Bracket
		for 150058
150060	9505	Thread Unwinder Thread Separator Bracket
		Arm with 164J and 9525, for 150061
150061		Thread Unwinder Thread Separator com-
100001		plete, Nos. 164J,9525,150058 and
		150060 for 150062


From the library of: Superior Sewing Machine & Supply LLC

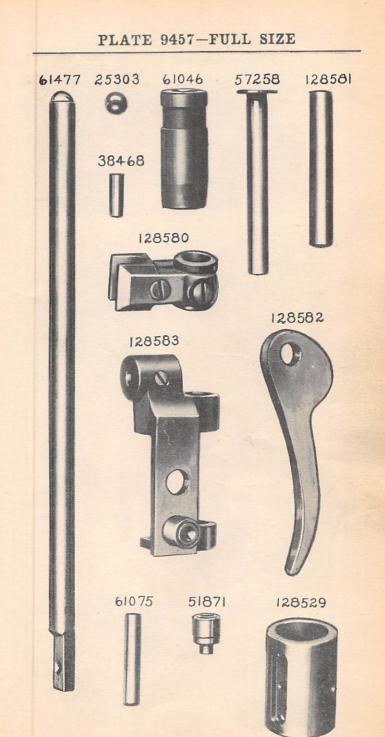
No.	Plate	Name
150062	9505	Thread Unwinder complete, Nos. 150061,
		201696J,202490,225324,225326,225388,
		two 225257, three wood screws 7/8 in. No.12 and four each 150203 and
		225391
150203	9527	Thread Unwinder Spool Rest Cushion
		(felt) for 150062
150208	9502	Starting Treadle Pitman Rod (upper)
150010	0500	Spring, for 67821
150212 150213	9502	Foot Lifter Treadle, for 150217
150213	9502	Starting Treadle, for 150214
100214		" 150213 with 46682 and
150215	9502	two each 2718 and 50581R,for 150217. Starting Treadle Shaft,for 150217
150216	9500	" " Spacing Collar with two
		445C, for 150217
150217		Starting and Foot Lifter Treadle com-
		plete, Nos. 150212, 150214 to 150216
		and two 60502, for 150218
150218		Starting and Foot Lifter Treadle with
2003830	0505	Pitman complete, Nos. 67821 and 150217
2003030	9523	Thread Unwinder Spool Rest Rod Set Screw
2010180	9523	for 202490 Thread Unwinder Spool Rest Set Screw,for
	0020	225257
201696J	9523	Thread Unwinder Thread Guide Lock Nut,
		for 150062
202490	9505	Thread Unwinder Spool Stand with 200383C
005050	0505	for 150062
225257	9505	Thread Unwinder Spool Rest, for two
225322	9523	spools, with 201018C, for 150062
220022	CORO	Thread Unwinder Thread Guide Rod Washer, for 225324
225324	9505	Thread Unwinder Thread Guide Rod with
		208E and 225322, for 150062
225326	9521	Thread Unwinder Thread Guide Position
		Cup, for 150062
225388	9505	Thread Unwinder Spool Rest Rod, for
225390	9500	150062.
	0000	Thread Unwinder Thread Cone Holder, for inverted cones
225391	9505	Thread Unwinder Thread Guide, for 150062.
		100008.


From the library of: Superior Sewing Machine & Supply LLC

ILLUSTRATIONS OF PARTS FOR MACHINE No. 149-6









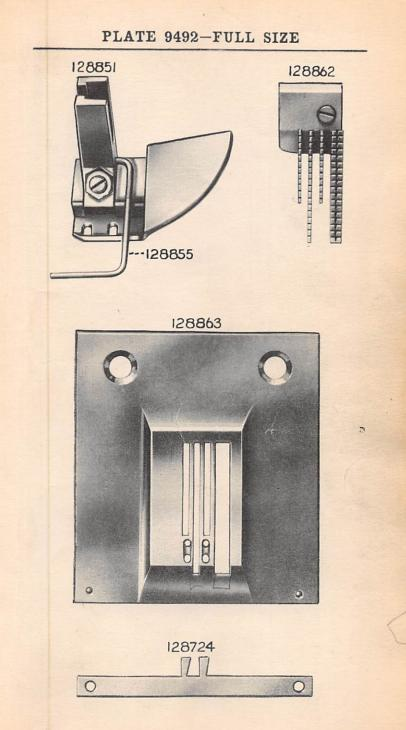
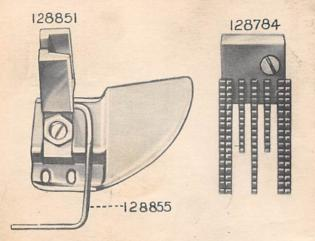



PLATE 9493-FULL SIZE



128809



128724


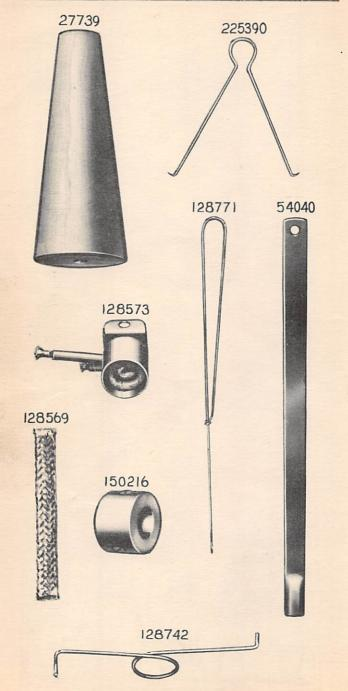
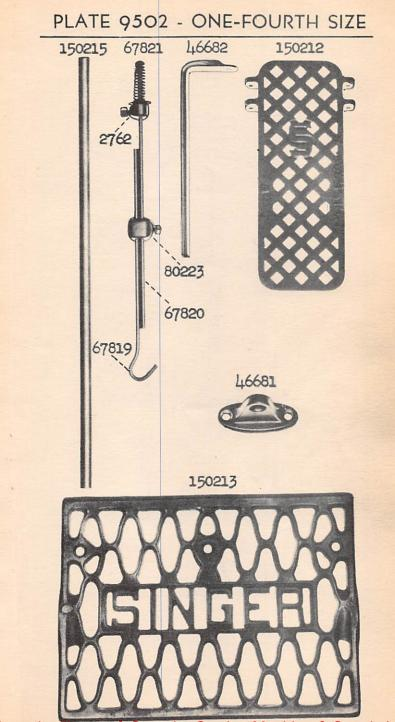


PLATE 9500-ONE-HALF SIZE





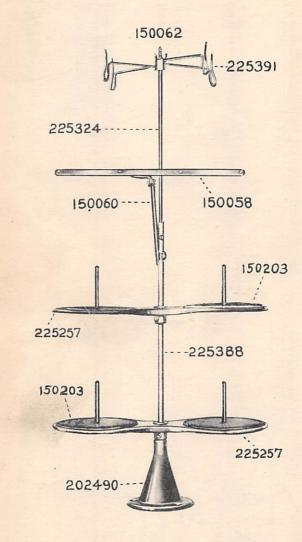

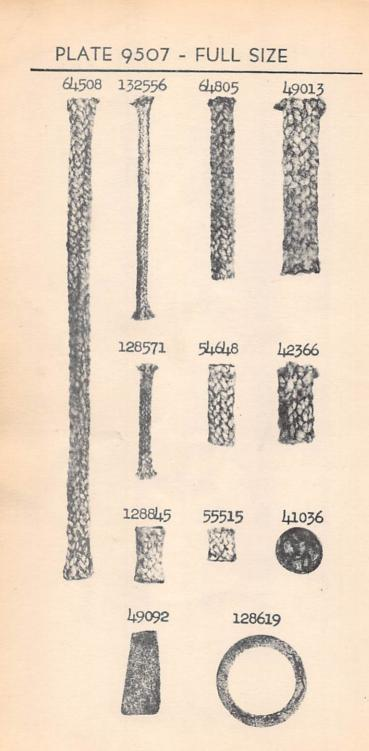


PLATE 9506 - FULL SIZE










PLATE 9509 - FULL SIZE







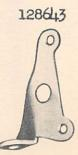
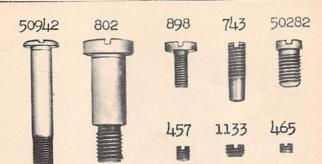


PLATE 9510 - FULL SIZE ·



1057 563 171 51137 443

1239 792 175 1259 454

 50379
 791
 50370
 228
 590

 18055
 122565
 1664
 1700
 50603

 1
 1
 1
 1
 1
 1

PLATE 9511 - FULL SIZE

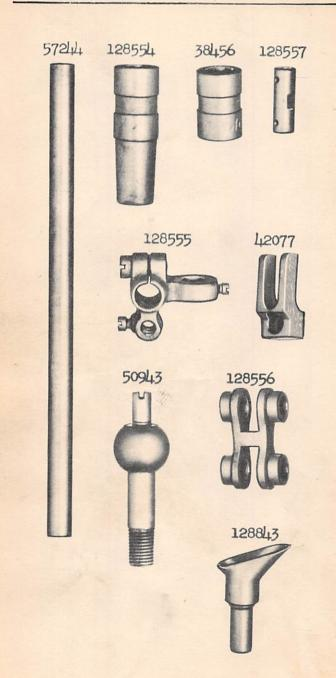


PLATE 9512 - FULL SIZE

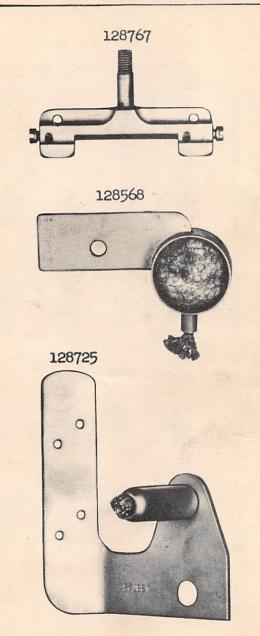

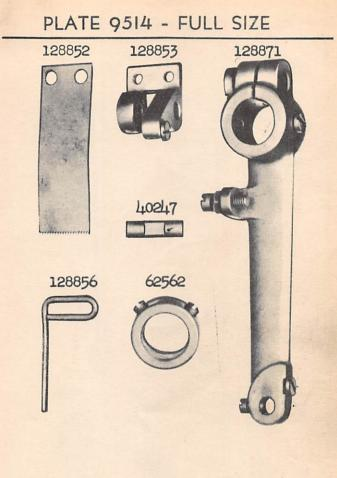
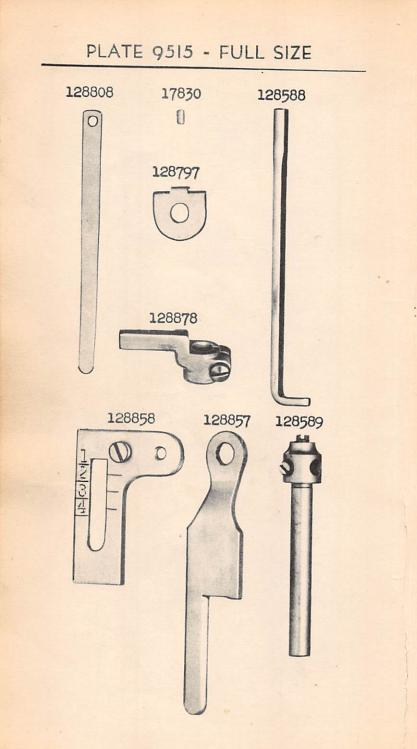


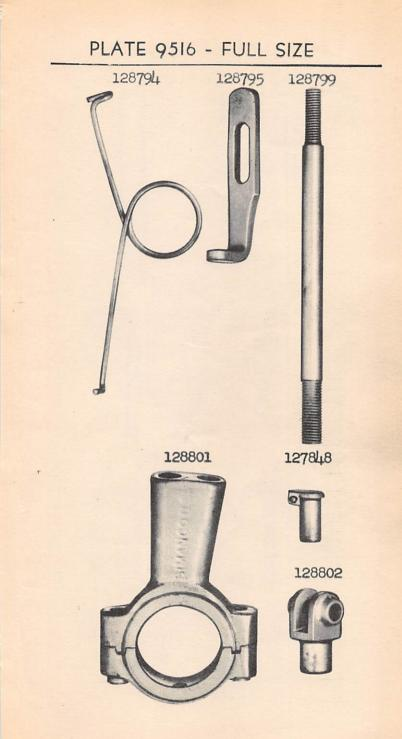
PLATE 9513 - FULL SIZE

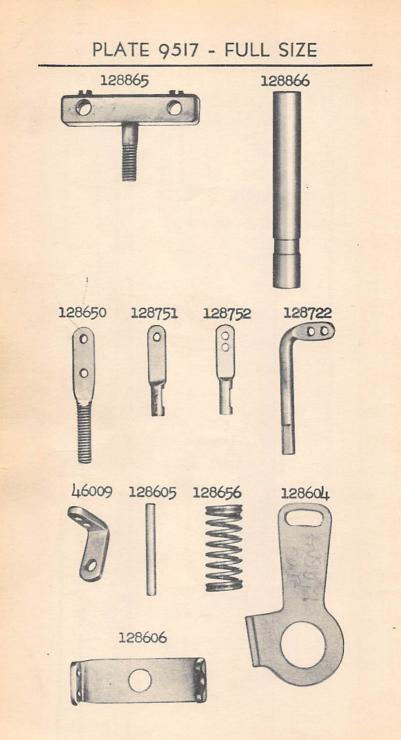













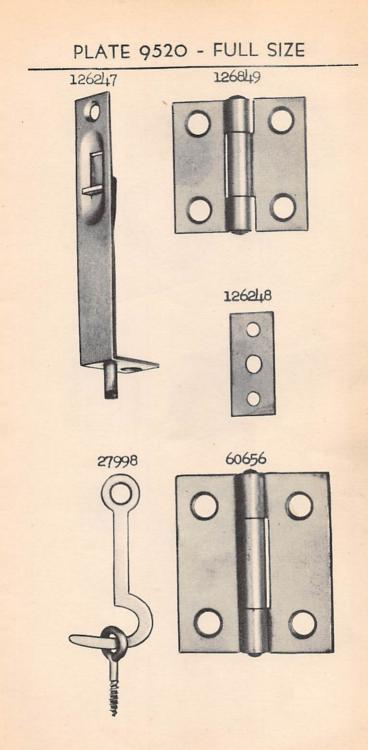


PLATE 9519 - FULL SIZE 51029 50944 50326 1560 51570 Image: State of the state of

916 376 50154 50945 50083

997 316 446 624 1498 **1**198 1443 1235 110 665 **1**198 **1**443 **1235 1**10 665



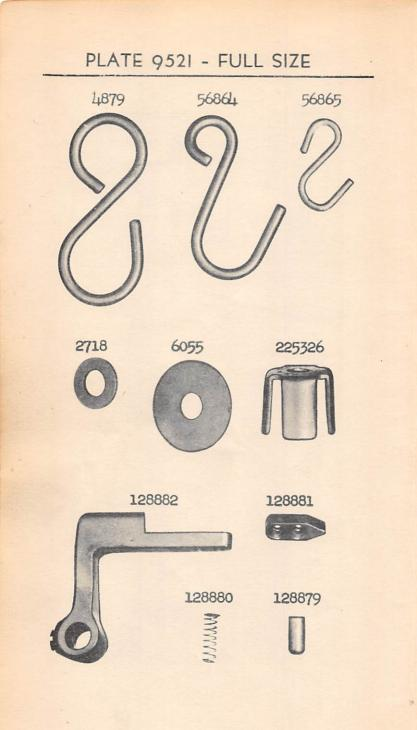


PLATE 9522 - FULL SIZE


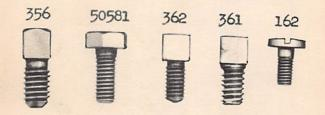



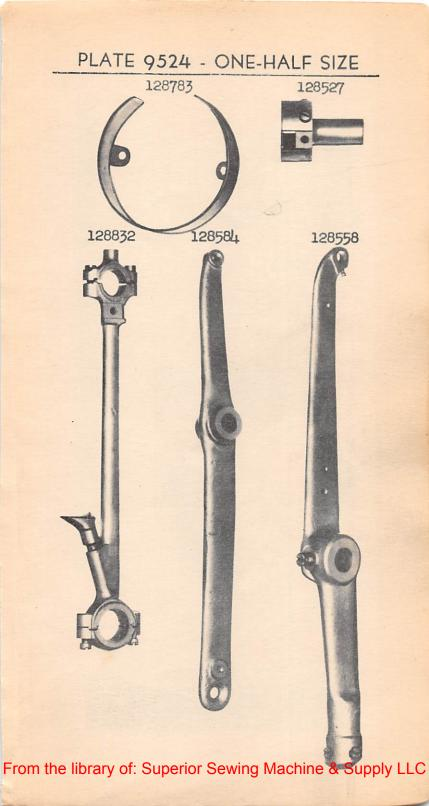
PLATE 9523 - FULL SIZE

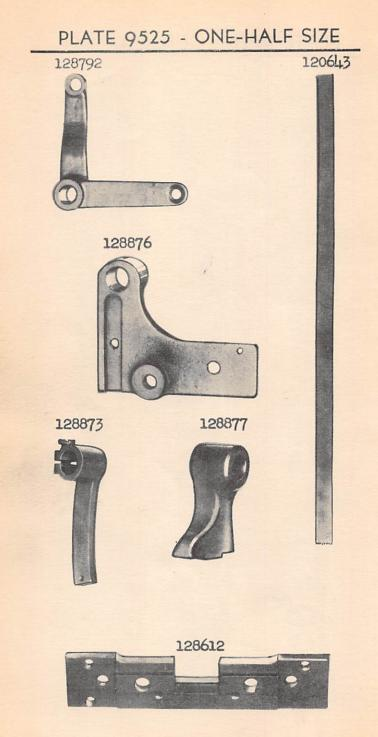





164 9

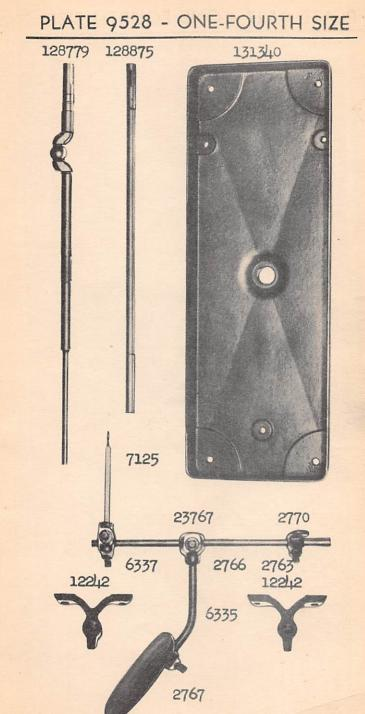












Genuine Singer Needles should be used in Singer Machines. These Needles and their Containers are marked with the Company's Trade Mark "SIMANCO." 1

> Needles in Containers marked "For Singer Machines" are not Singer made needles.

2

